# Virginia Passenger Rail Authority





## Code of Virginia

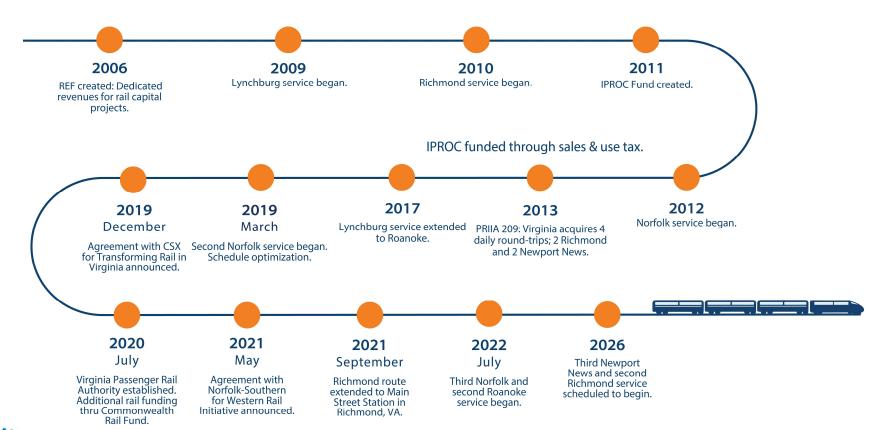
The law establishing the Virginia Passenger Rail Authority (VPRA) also established that the CTB should prescribe the form of the VPRA operating plan and budget.

### 33.2-298. Annual budget.

The Authority shall prepare and submit a detailed annual operating plan and budget to the Transportation Board by February 1 of each fiscal year. The Authority shall also prepare and submit for approval any proposed capital expenditures and projects for the following fiscal year to the Transportation Board by February 1. The Transportation Board shall have until May 30 to approve or deny any capital expenditures, and, in the event the Transportation Board has not approved or denied the Authority's proposed capital expenditures by such deadline, such expenditures shall be deemed approved. The operating plan and budget shall be in a form prescribed by the Transportation Board and shall include information on expenditures, indebtedness, and other information as prescribed by the Transportation Board.



# Commitment to Rail in Virginia





# Freight Railroad Agreements

#### **I-95 Corridor**

December 19, 2019: Virginia, CSX, Amtrak, and VRE announce landmark rail initiative, with end goal to separate freight and passenger service.

March 30, 2021: Virginia, Amtrak, VRE, CSX announce the signing of the Definitive Agreements.

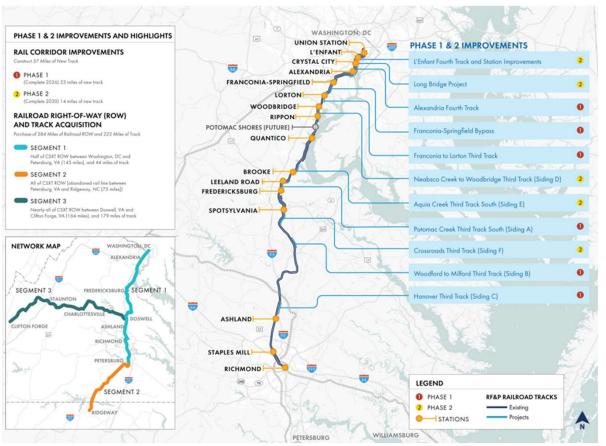
#### **Western Rail Corridor**

May 5, 2021: Agreement with Norfolk Southern Railway (NSR) to add second Roanoke train and expand to New River Valley announced.

January 10 & June 30, 2022: Definitive legal agreements between VPRA & NSR finalized in January; Financial close occurred in June after federal approval, title work, and due diligence completed.







<u>Larger map: Phase-1-2-Improvements-and-Highlights-1.pdf(vapassengerrailauthority.org)</u>



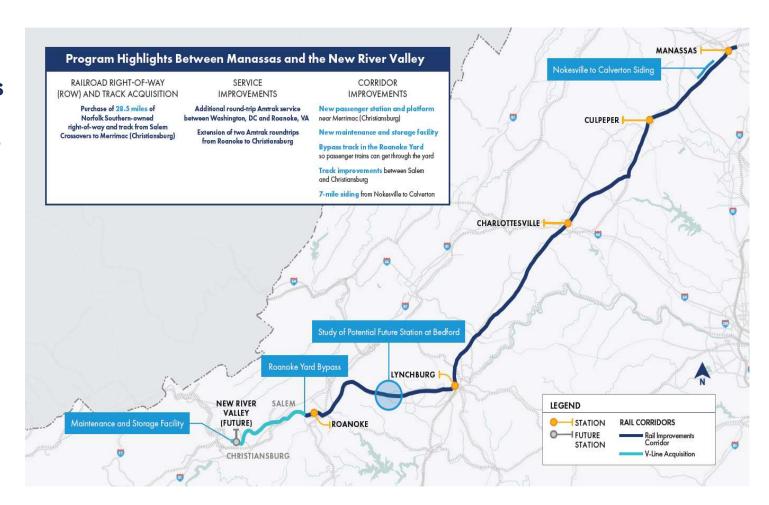
# **I-95 Corridor**

- \$525m right-of-way and track acquisition from CSX:
  - Half of rail corridor from DC to Petersburg (RF&P)
  - Full corridor from Doswell, VA to Clifton Forge, VA (Buckingham Branch)
  - S Line corridor from Petersburg to Ridgeway,
     NC
- 10-year infrastructure build-out between DC and Hanover County, VA implemented in two phases – over \$4 Billion from 2021-2030
- Additional service (both Amtrak and VRE) at financial close and upon completion of each phase
- Path to **future separation of freight and passenger service**, as there is adequate right of way to build a 4-track corridor from DC to Richmond
- Corridor preservation for future intercity and highspeed rail

### **Western Rail Corridor**

- Over \$400M worth of capital improvements
- Virginia purchased 28
  miles of the Virginian
  Line from Norfolk
  Southern
- 80,000 net new riders estimated in first year after the extension to the New River Valley






# **Future Service Expansion**


### Transforming Rail in Virginia: Passenger Rail Service Expansion

Planned Service Enhancements	2021	2022	2023	2024	2025	2026	2027	2028	2029	2030 and Beyond	Total Trains	
								1				

### **VA-Amtrak-CSX-VRE Partnership**

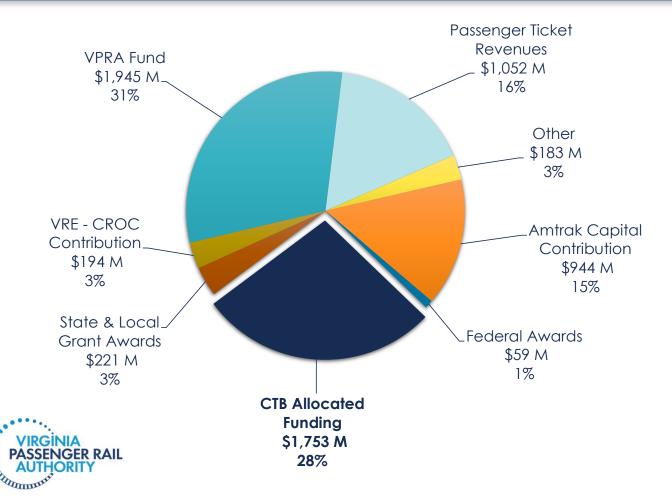


#### **VA-Norfolk Southern Partnership**





# Sources of Funding - \$6.35B through FY30



### **VPRA Fund:**

Dedicated VPRA revenue from Commonwealth Transportation Fund (CTF)

### Amtrak Capital Contribution: Executed agreement for annual contribution on Phase 1 & 2 Projects

<u>Passenger Ticket Revenues:</u>
Conservative assumptions for passenger ticket revenue financing

### CTB Allocated Funding:

- Priority Transportation Funds distributed through CTF allocation
- I-66 ITB PAYGO & Financing Contingent upon toll revenues rebounding
- I-95 Concession Funds required payments

# FY24 Recommended VPRA Budget



## **FY24 Financial Plan**

**Inception through FY30** 



FY2024

**Financial** Plan

\$6.35 B







Uses

\$6.35 B



\$6.48 B





\$7.19 B

**Funded VPRA** Projects

\$6.48 B

**Unfunded VPRA** Projects



## Sources

### Primary Drivers Causing Decrease through FY30





\$129M	I-66 ITB Paygo (Original \$226M)
\$56M	Amtrak Revenues (Intra-VA & NEC)
\$22M	CROC Bond Financing (Increase in Interest Rates)



\$115M	Federal Grants & Local Contributions
\$96M	Commonwealth Rail Fund Estimates
\$84M	Budget Bill Item 447.10 (B2) for Long Bridge  VRE Manassas Line service Improvements
\$41M	Other



Total \$129M

## **Funding Priorities Methodology**

- ✓ Operations
- ✓ Capital & Operating Grants
- ☐ Capital Projects



FY26

X

**FY20** 

Phase 1 - 2026

Completion of Phase 1 timeline projects provides:

- 2<sup>nd</sup> Richmond Train
- 3<sup>rd</sup> Newport News Train
- Extension to New River Valley

Phase 2 -2030

**FY30** 

Completion of Phase 1 and Phase 2 projects provides:

- 3 new Richmond Trains
- 7.9 miles of passenger train separation
- Improved reliability



# Uses: Application of Funding Methodology



✓ Indicates new FY24 project phase

O Budget informed by updated cost estimate; all other in-progress projects escalated 11%

\*Not included in CRA Phase 1, to be completed by FY26

♦ Project added through Board Resolution

	Estimate	FY24	FY23	YOY	Total	Unfunded		
I-95 Corridor	Level	Budget	Approved	Change	Project	Portion	l I	
Phase 1 Timeline			Budget		Budget	i	i	
			0.0					
Alexandria Fourth Track	3	210	210	-	210	-		
Franconia to Lorton Third Track	2	230	209	•	230	-	i	
Franconia-Springfield Bypass	3	435	241	194	435	-	!	
Railroad Bridges over Newington Road	2	40	36	4	40	-		AII
Richmond Layover Facility*	1	39	36	3	39	<u>-</u>	i L	All
King and Commonwealth Bridges *0 🗸	1	56	3	53	56	-	! [	Phases
Potomac Creek Third Track South (Siding A)	2	143	108	35	143	-		
Woodford to Milford Third Track (Siding B)	2	85	67	18	85	_	i	
Hanover Third Track (Siding C)	2	84	59	25	84	-		
Phase 2 Timeline			I			i		Designs 0
Long Bridge Project	2	2,279	2,039	240	1,890	389	L	Design &
Neabsco Creek to Woodbridge Third Track								Partial
(Siding D)	2	100	91	9	9	91		Construction
Aquia Creek Third Track (Siding E)	2	59	53	6	5			CONSTRUCTION
Crossroads Third Track (Siding F)	2	103	93	10	10	93	:	
Railroad Bridges over Route 1	2	64	57	7	6	58	i ⊳	Design
Lorton to Route 1 Third Track	2	23	21	2	2		! [	Design
L'Enfant Fourth Track & Station Improvements	1	23	22	1	23	_	:	
Other						J		
Other: CIG Grant	7	3	2	1	3	-	I	
CSX Purchase	7	525	525	-	525	-	! !	
Transaction Costs	7	32	381	(6)	32	-	i	
Total I-95 Corrido	•	\$4,533	\$3,910	\$623	\$3,827	(\$706)	!	
Other Capital Projects						 	l I	
S-Line 60% Design Grant Match	7	6	-	6	-	6	i	
				To	tal Unfunded	(\$712)	I	



# Uses Summary

### Primary Drivers Causing Increase through FY30





Budget Component	Total Increase	Net Base Budget Increase	New Budget Item	Increase Overview
1-95 Corridor	\$623M	\$570M	\$53M	<ul> <li>Updated costs estimates as design advances</li> <li>Or</li> <li>11% increase to base budgets adjusted to account for economic impact</li> </ul>
Western Rail Corridor	\$64M	\$64M	-	- Budgets refined as project development continues
Other Capital Projects	\$59M	\$53M	\$6M	- Funding for S-line design & management reserve
Capital & Operating Grants	\$12M	\$9M	\$3M	<ul><li>New VRE Pass through Grants</li><li>Continued obligations for VRE track lease</li></ul>
Operations	\$83M	\$83M	-	- Amtrak train operations expenses & administrative needs
Total	\$841M	\$779M	\$62M	

# Uses: Timing of Capital Projects Funding Shortfall



Capital Project Category	Total Project Budget	VPRA Project Budget	Unfunded Project Budget	FY23	FY24	FY25	FY26	FY27	FY28	FY29	FY30
I-95 Corridor	\$4,532.5	\$3,826.5	\$706.0	\$0.4	\$0.8	\$29.3	\$39.9	\$23.4	\$119.7	\$362.7	\$129.8
Western Rail Corridor	273.9	273.9	-	_	-	-	-	-	_	_	-
Other Capital Projects	109.5	103.8	5.7	-	1.0	4.7	-	-	_	_	-
Total	\$4,915.9	\$4,204.2	\$711.7	\$0.4	\$1.8	\$34.0	\$39.9	\$23.4	\$119.7	\$362.7	\$129.8



# Potential Funding Opportunities

- Federal Grants
  - FTA Capital Investment Grant (\$500M August 2023)
  - FRA Grants: Federal State Partnership, CRISI (\$300M November 2023)
  - DOT Multimodal Project Discretionary Grants (\$50M)
- CTB Allocated Funds
  - I-66 ITB Toll Revenue Rebound (\$125M September 2023)
  - Priority Transportation Fund (\$75M)
- Amtrak Operation Revenues and Expense Management (\$50M July 2023)
- Passenger Ticket Financing (\$100M March 2024)
- Other Entities



# **THANK YOU**

**Questions?** 



# Appendix A Uses: Western Rail Corridor



Western Rail Corridor	Estimate Level	FY24 Budget	FY23 Approved Budget	YOY Change	Total Project Budget	Unfunded Portion
New River Valley Platform & Track						
Improvements*	1	86	42	44 i	86	- 5
V-Line Tunnels	1	48	48		48	- !
Capital Improvements - Bridges	1	31	31	- i	31	-
Capital Improvements - Other	1	36	6	30	36	- !
V-Line Positive Train Control*	1	32	32	_	32	_ ;
V-Line ROW Transaction Costs	7	3	13	(10)	3	-
V-Line ROW Purchase	7	38	38		38	_ i
Total Western Rail Corrido	r	\$274	\$210	\$64	\$274	<u> </u>
					l l	

\*Projects combined in FY23 budget



# Appendix B Uses: Other Capital Projects



Other Capital Projects		FY24 Budget	FY23 Approved Budget	YOY Change	Total Project Budget	Unfunde Portior
Ettrick Station Improvements - SOGR	1	12	. 12	_	12	
Platform Improvements - SOGR/ADA	1	21	21	- i	21	i
S-Line 30% Design	7	39	1	38	39	
S-Line 60% Design Grant Match 🗸	7	6	-	6	- 1	i
Management Reserve	7	30	15	15	30	
Purchase of St. Julian's Yard: Amtrak Train Service Facility	7	2	2	-	2	
Total Other Capital Projects		\$110	\$51	\$59	\$104	(:
				<u>'</u>	The state of the s	

✓ Indicates new FY24 project



# Appendix C Uses: Capital & Operating Grants



	FY23 YOY				
	FY24	Approved	YOY	Total VPRA	Unfunded
Capital & Operating Grants	Budget	Budget	Change	Grant Funding	Portion
VRE Passthrough Grants	186	171	15	187	_
Track Lease Payment-Amtrak	61	49	12	61	=
Track Lease Payment-Norfolk Southern	25	23	2 !	25	_
Newport News Station, Platform, & Service Facility	21	21	-	21	=
Arkendale to Powell's Creek 3rd Track	101	101	- i	101	-
PIDS: Ashland & Richmond Main St. Stations	1	1	-!	1	=
Positive Train Control	16	16	-	16	-
Amtrak Train Equipment - New Service	17	34	(17) i	17	=
Roanoke Yard Improvements	37	37	!	37	-
Western Rail Initiative Grant *	132	132	-	132	-
DC2RVA FRA Grant Match	1	1	= I	1	-
DRPT Planning Grants	2	2	-	2	=
Marshalling Yard Expansion	8	8	- i	8	-
Central Rail Yard Expansion	6	6	- !	6	-
Front Royal Expansion	6	6	_	6	-
Total Capital & Operating Grants	\$620	\$608	\$12 i	\$620	-
			<del></del> 4		



# Appendix D Uses: 10-Year Operations Plan



Operations	FY24 Plan	FY23 Plan	YOY Change	Budget through FY30	Unfunded Portion
Amtrak Operations	857	853	4	857	-
Amtrak Charge per Passenger mile on NEC	301	288	13	301	-
Amtrak Equipment Capital Use Charge	105	56	49	105	-
Amtrak Re-Fleet Effort	-	30	(30)	-	-
Liability Insurance	20	10	10	20	i -
Administrative Costs	192	157	35	192	-
Other Operations	180	178	2	180	i -
Total Operations	\$1,655	\$1,572	\$83	\$1,655	-
			L		

