# FY 2023-2028 SYIP & FY23 Budget Update CTB Workshop-June 21, 2022

Tanyea Darrisaw, Chief Financial Officer
Grant Sparks, Acting Chief of Public Transportation
Emily Stock, Chief of Rail Transportation



### **Draft vs. Final: SYIP**

	FY 23-28 <u>Draft</u>	FY 23-28 <u>Final</u>	<u>Change</u>
Transit*	\$4,757	\$4,797	\$40
Rail	\$1,557	\$1,557	-
Total	\$6,314	\$6,354	\$40

- \$40M: Funding added for Congestion Mitigation Air Quality (CMAQ) and Regional Surface Transportation Program (RSTP)
- Appendix added: I-66 Commuter Choice projects
- \*Pending Revision in July



# Draft vs. Final: Transit SYIP by Program

Transit Program	FY 23-28 <u>Draft</u>	FY 23-28 <u>Final</u>	<u>Change</u>
Operating	\$753	\$753	-
Capital	\$473	\$473	-
WMATA*	\$2,515	\$2,515	-
Other	\$1,016	\$1,056	\$40
Total	\$4,757	\$4,797	\$40

- Other \$40M: Funding added for Congestion Mitigation Air Quality (CMAQ) and Regional Surface Transportation Program (RSTP)
- Pending revision in July



### **Final Transit SYIP by Program**

	FY23	FY24	FY25	FY26	FY27	FY28	Total
Operating	\$164	\$115	\$117	\$118	\$119	\$120	\$753
Capital	\$80	\$77	\$78	\$79	\$79	\$80	\$473
WMATA*	\$477	\$403	\$406	\$408	\$409	\$412	\$2,515
Other	\$150	\$192	\$171	\$177	\$179	\$187	\$1,056
Total	\$871	\$787	\$772	\$782	\$786	\$799	\$4,797

- Table is based on actual applications for FY23 and estimated revenues for FY24-28
- 10% decrease from FY23 to FY24 attributed to:
  - A percentage change in allocation of funds from the Commonwealth Mass Transit Fund (CMTF) pursuant to Code of Virginia
  - FY23 includes Commonwealth Transit Board-directed funding to operating, capital, Transit Ridership Incentive Program and WMATA
  - FY23 includes additional \$50M for PRIIA; starting in FY24 the \$50M comes off the top of CMTF revenues
- \*Pending revision in July



### **MERIT Operating Assistance Program**

#### **Program Purpose:**

- Provides funding to operate many types of transit services, including fixed route and commuter bus service, paratransit, bus rapid transit, ferry, commuter and light rail service
- Operating Assistance supports transit operations, maintenance, repairs, and administrative costs

#### **Allocation Model:**

- Operating Assistance funding is allocated annually to all transit agencies in the Commonwealth using a performance-based formula per CTB policy
- Operating Assistance is capped at 30% of audited operating expenses

#### **FY23 Allocations:**

The FY23 SYIP includes \$164M in MERIT Operating Assistance funding



### **MERIT Capital Assistance Program**

#### **Program Purpose:**

- Provides funding to support capital projects that are necessary to maintain, improve or expand transit services
- Capital Assistance supports the acquisition of transit assets such as vehicles, transit facilities, maintenance equipment, machinery, and heavy equipment

#### **Allocation Model:**

 Capital Assistance funding is allocated annually to transit agencies in the Commonwealth using a prioritization process that assigns resources to projects deemed as most critical per CTB policy

#### **FY23 Allocations:**

The FY23 SYIP includes \$80M in MERIT Capital Assistance funding



## **MERIT Capital Assistance Program**

#### FY23 MERIT Capital Assistance Summary:



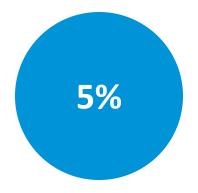
#### State of Good Repair

- Revenue vehicle replacements
- Revenue vehicle rehabilitations/overhauls
- ITS and communication equipment
- Support vehicles



#### Minor Enhancement

- Facility improvements
- Bus stop/shelters
- Technology equipment
- Revenue vehicle expansions



#### **Major Expansion**

- Rail car expansion
- Commuter rail station improvements



## WMATA FY23 Funding

#### WMATA Allocation to NVTC: \$273M\*

- Share of the Commonwealth Mass Transit Fund to offset local operating and capital subsidy requirements
- Funds are provided to NVTC who manages them on behalf of the localities
- Pending revision in July

#### WMATA Dedicated Capital Funds: \$154M

- Regionally derived funds providing Virginia's share of \$500M state of good repair capital program
- Provided under agreement between Commonwealth and WMATA

#### PRIIA Match: \$50M

- Commonwealth's share of matching funds for federal PRIIA
- Provided under agreement between Commonwealth and WMATA



## **Other Transit Program Highlights**

#### Other Transit Programs & FY23 Allocations:

- Special Programs: \$8.9M
- Transit Ridership Incentive Program (TRIP): \$10.4M
- Commuter Assistance Program (CAP): \$3.5M
- I-95 HOT Lanes: \$1.3M
- I-395 Toll Funds: \$16.2M
- I-66 Toll Funds: \$7.2M
- 5310 Human Service (Federal): \$6.2M
- 5311 Rural (Federal): \$27.7M
- 5303 Metropolitan Planning (Federal): \$4.2M
- CMAQ (Federal): \$20.3M
- RSTP (Federal): \$4.4M
- State Safety Oversight (Federal): \$2M



### Draft vs. Final: Rail SYIP by Program

	FY 23-28 <u>Draft</u>	FY 23-28 <u>Final</u>	<u>Change</u>
FREIGHT	\$58	\$58	-
Statewide Rail Planning	\$6	\$6	-
Rail Preservation	\$27	\$27	-
Transforming Rail in Virginia	\$1,466	\$1,466	-
Total	\$1,557	\$1,557	-



### Final Rail SYIP by Program

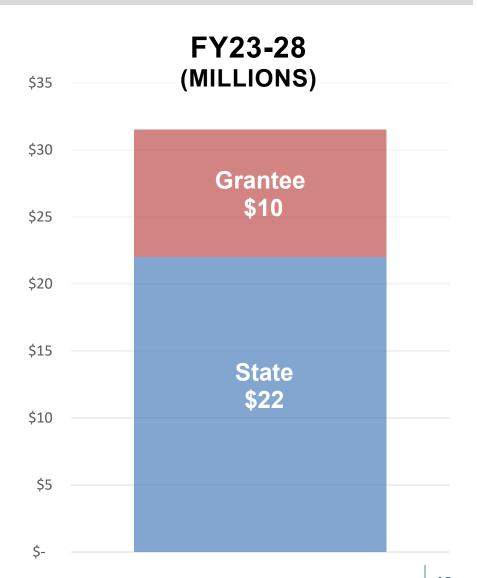
	FY23	FY24	FY25	FY26	FY27	FY28	Total
FREIGHT	\$8	\$10	\$10	\$10	\$10	\$10	\$58
Statewide Rail Planning	\$1	\$1	\$1	\$1	\$1	\$1	\$6
Rail Preservation	\$7	\$4	\$4	\$4	\$4	\$4	\$27
Transforming Rail in Virginia	\$240	\$132	\$765	\$121	\$121	\$87	\$1,466
Total	\$256	\$147	\$780	\$136	\$136	\$102	\$1,557

- Table is based on actual applications for FY23 and estimated revenues for FY24-28
- 93% of the Commonwealth Rail Fund (CRF) is directed by Code to VPRA for the Transforming Rail in Virginia (TRV) program
- TRV allocations shown were provided by VPRA and reflect funds beyond the CRF



## **Rail Preservation Program**

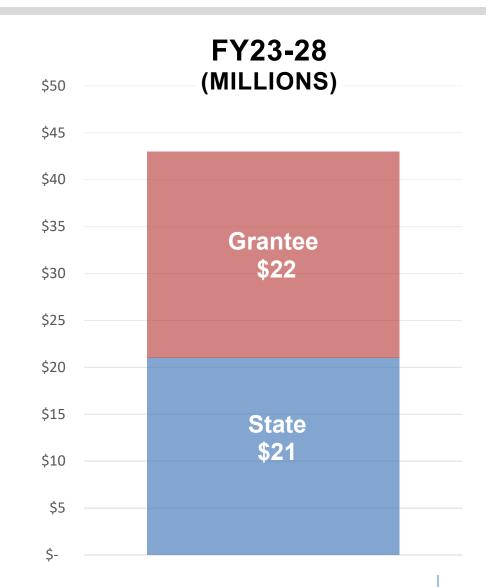
- Program Purpose: State of good repair for VA shortlines: "last-mile" freight service for VA businesses
- Up to \$8M Annually
- Project Types:
  - Rail and Tie Upgrades
  - Bridge Upgrades
  - Surface Improvements
  - Crossing Repair
  - Curve Rail Replacement





### **FREIGHT Program**

- Program Purpose: Capacity improvements to the freight rail network
- Approximately \$10M Annually
- Project Types
  - Port Terminal Expansions
  - Freight Sidings
  - Transload Facility
  - ROW Purchase





### **Draft vs. Final: Agency Budget**

	FY 23-28 <u>Draft</u>	FY 23-28 <u>Final</u>	<u>Change</u>
Transit	\$870	\$870	-
Rail	\$36	\$36	-
Admin	\$18	\$18	-
VPRA	\$185	\$185	-
Total	\$1,109	\$1,109	-



# FY 2023-2028 SYIP & FY23 Budget Update CTB Workshop-June 21, 2022

Tanyea Darrisaw, Chief Financial Officer
Grant Sparks, Acting Chief of Public Transportation
Emily Stock, Chief of Rail Transportation

