

COMMONWEALTH of VIRGINIA

Commonwealth Transportation Board

Shannon Valentine Chairperson 1401 East Broad Street Richmond, Virginia 23219

(804) 786-2701 Fax: (804) 786-6940

Agenda item #11

RESOLUTION OF THE COMMONWEALTH TRANSPORTATION BOARD

January 12, 2022

MOTION

<u>Made By:</u> Ms. Hynes <u>Seconded By:</u> Mr. Johnsen <u>Action:</u> Motion carried, unanimously

<u>Title: Action on the Revised Fiscal Year 2022 Annual Budgets for the Commonwealth</u> <u>Transportation Fund and for the Virginia Department of Transportation</u>

WHEREAS, the Commonwealth Transportation Board (the "Board") is required by §§ 33.2-214 (B) and 33.2-221 (C) of the Code of Virginia (Code) to administer and allocate funds in the Transportation Trust Fund; and

WHEREAS, the Board approved the Commonwealth Transportation Fund Budget and the Virginia Department of Transportation Budget for Fiscal Year 2022 on June 23, 2021; and

WHEREAS, the Board approved a revised Commonwealth Transportation Fund Budget and a revised Virginia Department of Transportation Budget for FY 2022 on December 8, 2021 to incorporate the use of Priority Transportation Fund dollars;

WHEREAS, the current economic climate necessitated an update to the official revenue forecast in December 2021 by the Department of Taxation, which was subsequently supported by the Joint Advisory Board of Economists, the Governor's Advisory Council on Revenue Estimates, and the Governor; and

WHEREAS, the federal Infrastructure Investment and Jobs Act (IIJA) signed into law November 15, 2021 provides the largest long-term federal investment in infrastructure in history; and Resolution of the Board Action on the Revised Fiscal Year 2022 Annual Budgets for the Commonwealth Transportation Fund and for the Virginia Department of Transportation January 12, 2022 Page 2 of 2

WHEREAS, the magnitude of change in the revised official revenue forecast and the impact of the federal legislation require adjustments to the previously approved budgets to consider the increased revenue available from both state and federal sources; and

NOW, THEREFORE, BE IT RESOLVED by the Commonwealth Transportation Board that the revised budgets for the Commonwealth Transportation Fund and the Department of Transportation for Fiscal Year 2022, as attached hereto, are approved to include the additional revenue anticipated.

BE IT FURTHER RESOLVED, the Department of Transportation shall evaluate the planned issuance of Federal Transportation Grant Anticipation Revenue Notes (GARVEE Bonds) in the FY 2022-2027 Six-Year Financial Plan (SYFP) and the Six-Year Improvement Program (SYIP), considering the additional financial resources now available and the timing needs of the funding for the projects to which the GARVEE Bonds are currently allocated. VDOT shall report the results of this evaluation and any recommended changes in the use of the GARVEE Bonds to the Board prior to presenting the Draft FY 2023-2028 SYFP and SYIP to the Board.

####

CTB Decision Brief

Action on the Revised Fiscal Year 2022 Annual Budgets for the Commonwealth Transportation Fund and for the Virginia Department of Transportation

Issue: Each year, the Commonwealth Transportation Board (CTB or Board) is required by §§ 33.2-214 (B) and 33.2-221 (C) of the *Code of Virginia* to administer, distribute and allocate funds in the Transportation Trust Fund based on the most recent official Commonwealth Transportation Fund revenue forecast; by § 33.2-1524.1, to provide the statutory funding to the Commonwealth Mass Transit Fund, Commonwealth Rail Fund, Commonwealth Port Fund, the Commonwealth Aviation Fund, the Commonwealth Space Flight Fund the Priority Transportation Fund and a special fund in the Commonwealth Transportation Fund to meet the expenses of the Department of Motor Vehicles; and by § 33.2-358 (A) to allocate from all funds made available for highway purposes such amount as it deems reasonable and necessary for the maintenance of roads within the interstate, primary and secondary system of highways and for city and town street maintenance payments and payments to counties that have elected to withdraw from the secondary state highway system.

Significant updates to both federal and state revenue have been provided or derived recently and necessitate an update to current fiscal year assumptions. Board approval and finalization of the Revised FY 2022 budgets necessary to effect the lawful distribution of available Commonwealth Transportation Fund revenues is sought.

Facts: The CTB must adopt a budget that distributes the available revenues of the Commonwealth Transportation Fund to the statutorily defined funds and purposes. The budget shall be based on the most recent official revenue forecasts and debt policy. There are separate budgets to consider in addition to the Six-Year Improvement Program:

- Commonwealth Transportation Board's Commonwealth Transportation Fund Budget which includes all transportation revenues, including those allocated to the construction program, Commonwealth Transit Fund, Commonwealth Rail Fund, Commonwealth Aviation Fund, Space Flight Fund, Commonwealth Port Fund, the Priority Transportation Fund and the special fund for the Department of Motor Vehicles. It is a summary level budget.
- The Department of Transportation (VDOT) Annual Budget which provides details on revenue and allocations that are directly provided to the agency for its programs and activities.

The CTB approved the Commonwealth Transportation Fund Budget and the Virginia Department of Transportation Budget for Fiscal Year 2022 on June 23, 2021 and a revision to the budget on December 9, 2021, allocating the surplus funds from the prior year that were dedicated to the Priority Transportation Fund.

The Second Revised FY 2022 Budgets incorporate the change in the revised official state revenue forecast and the impact of the federal legislation adjustments.

Recommendations: VDOT recommends the approval of the Revised Fiscal Year 2022 Annual Budgets for the Commonwealth Transportation Fund and the Department of Transportation.

Action Required by CTB: Adopt a Resolution setting forth the recommended actions/approvals.

Result if Approved: A new budget reflecting the revenues and allocations related to the newly available state and federal revenue will be established with allocations to programs outlined in the attached budgets.

Options: Approve, Deny, or Defer.

Public Comments/Reactions: N/A

Revised Fiscal Year 2022

Commonwealth Transportation Fund Budget January 2022















Virginia Department of Transportation

Budget and Funds Management Division

1221 E. Broad Street, 4th Floor

Richmond, VA 23219

Telephone: (804) 225-3552

Internet Address: http://www.virginiadot.org/projects/reports-budget.asp

Table of Contents

Commonwealth Transportation Fund Revenues	<u>4</u>
Commonwealth Transportation Fund Recommended Distributions	<u>8</u>
Summary of Revenues	<u>12</u>

During its 2020 session, the Virginia General Assembly enacted the Governor's Omnibus Transportation Bill, Chapter 1230 (House Bill 1414), which revised the composition of and increased available revenues for transportation funding in the Commonwealth. Under Chapter 1230, the Commonwealth Transportation Fund (CTF) serves as the fund to which all transportation revenues are deposited and then distributed to programs and funds. These transportation revenues include: (i) motor vehicles fuels taxes and road taxes for diesel fuel; (ii) vehicle registration fees; (iii) highway use fee; (iv) 0.5% statewide sales and use tax; (v) 0.3% statewide sale and use tax for transportation; (vi) 4.15% percent motor vehicles sales and use tax; (vii) motor vehicle rental tax (10 percent of gross proceeds from rentals for most passenger vehicles); (viii) \$0.03 of the \$0.25 per \$100 of assessed value of the statewide recordation tax; (ix) tax on liquid alternative fuel, set at the rate for gasoline; (x) International Registration Plan fees; and (xi) onethird of the revenue from insurance premium taxes.

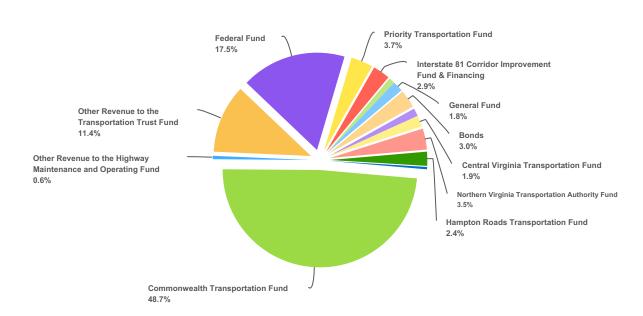
Chapter 1230 also amends the allocation of funds. Before funds are distributed between the Transportation Trust Fund and the Highway Maintenance and Operating Fund ("HMO Fund"), (i) \$40 million annually will be deposited into the Route 58 Corridor Development Fund; (ii) \$40 million annually will be deposited into the Northern Virginia Transportation District Fund; and (iii) \$80 million annually (as adjusted annually based on changes in consumer price index for urban consumers) will be deposited into the Special Structure Fund. Enactment Clause 11 of Chapter 1230 provides the Commonwealth Transportation Board the ability to take actions deemed necessary in fiscal years 2021, 2022, and 2023 to ensure funds for modal programs and the highway maintenance and operating fund are at least equal to the amounts provided for in the six-year financial plan for the Commonwealth Transportation Fund as in effect on January 1, 2020.

Toll revenue and concession payments to the Commonwealth under the Public-Private Transportation Act of 1995 also would be deposited to the Commonwealth Transportation Fund and allocated to the Transportation Trust Fund (for defined purposes and not available for further distribution). Interest, dividends, and appreciation accrued to the Transportation Trust Fund or the HMO Fund also would be allocated to the Commonwealth Transportation Fund and distributed two-thirds to the Virginia Transportation Infrastructure Bank and one-third to the Transportation Partnership Opportunity Fund.

The remaining funds in the Commonwealth Transportation Fund are allocated 51% to the HMO Fund and 49% to the Transportation Trust Fund. Chapter 1230 directs the following distribution of funds from the Transportation Trust Fund: (i) 53% for construction programs; (ii) 23% to the Commonwealth Mass Transit Fund; (iii) 7.5% to the Commonwealth Rail Fund; (iv) 2.5% to the Commonwealth Port Fund; (v) 1.5% to the Commonwealth Aviation Fund; (vi) 1% to the Commonwealth Space Flight Fund; (vii) 10.5% to the Priority Transportation Fund; and (viii) 1% to the Department of Motor Vehicles. Enactment Clause 11 of Chapter 1230 also allows the Commonwealth Transportation Board to take actions deemed necessary in fiscal years 2021, 2022, and 2023 to ensure appropriate coverage ratios for any outstanding debt backed by the Transportation Trust Fund.

The Second Revised Fiscal Year 2022 budget for the CTF identifies the estimated revenues and the distribution of the revenues to the related transportation agencies and programs. It is based on the state revenue forecast from December 2021 and reflects implementation of federal funding provided under the Infrastructure Investment and Jobs Act (IIJA), as well as \$115.8 million from FY 2021 General Fund surplus committed to the CTF by the Code of Virginia contingent upon appropriation by the 2022 General Assembly and approval of the Governor. Finally, the revised budget restores planned Omnibus Transportation Bill investments to pre-COVID expectations. The Second Revised FY 2022 CTF Budget totals \$9,748,926,154, a 14.3% increase over the December 2021 revision to the FY 2022 CTF Budget, which totaled \$8,529,753,645.

The CTF receives revenues from dedicated state and federal sources. The major state revenues are based on Virginia's official revenue forecast developed by the Department of Taxation. The federal revenues from the Federal Highway Administration and the Federal Transit Administration are estimated by the Virginia Department of Transportation (VDOT) and the Virginia Department of Rail and Public Transportation (DRPT). Revenues provided are also from funds collected for regional transportation improvements in Northern Virginia, Hampton Roads, and Central Virginia. These funds are dedicated to the efforts of the Northern Virginia Transportation Authority, Central Virginia Transportation Authority, and the Hampton Roads Transportation Accountability Commission.

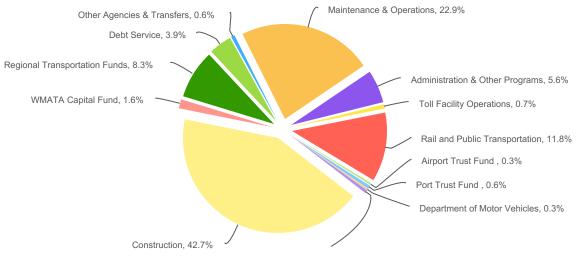


Commonwealth Transportation Fund Total Revenues for FY 2022

TOTAL	\$ 9,748,926,154
Subtotal	924,620,000
Hampton Roads Regional Transit Fund	39,400,000
Hampton Roads Transportation Fund	230,200,000
Northern Virginia Transportation Authority Fund	342,800,000
Central Virginia Transportation Fund	181,100,000
WMATA Capital Fund	131,120,000
Pass Through Revenues	
Total Operating Revenues	8,824,306,154
Bonds	294,691,183
General Fund	170,796,000
Fuel Tax Revenue for Highway Construction District Grant Program	100,300,000
Interstate 81 Corridor Improvement Fund & Financing	279,186,080
Priority Transportation Fund	356,671,762
Federal Fund	1,702,258,377
Other Revenue to the Transportation Trust Fund	1,112,567,050
Other Revenue to the Highway Maintenance and Operating Fund	55,535,702
Commonwealth Transportation Fund	\$ 4,752,300,000

The revenues are dedicated to specific funds within the CTF. After certain distributions required by the Code of Virginia, the remaining funds in the CTF are allocated 51% to the Highway Maintenance and Operating Fund (HMOF) and 49% to the Transportation Trust Fund. Chapter 1230 directs the following distribution of funds from the Transportation Trust Fund: (i) 53% for construction programs; (ii) 23% to the Commonwealth Mass Transit Fund; (iii) 7.5% to the Commonwealth Rail Fund; (iv) 2.5% to the Commonwealth Port Fund; (v) 1.5% to the Commonwealth Aviation Fund; (vi) 1% to the Commonwealth Space Flight Fund; (vii) 10.5% to the Priority Transportation Fund; and (viii) 1% to the Department of Motor Vehicles.

The revenues for the HMOF support highway maintenance, operations and administration. The Priority Transportation Fund (PTF) revenues are dedicated to debt service on the Commonwealth of Virginia Transportation Capital Projects Revenue Bonds. The Commonwealth Transportation Board can also use the Fund to facilitate the financing of priority transportation projects throughout the Commonwealth. Federal revenues are used for their defined purposes to support construction, maintenance or transit.



Space	Elight	Fund	0 50/
Space	гидии	гuнu,	0.5%

\$382,877,846
60,633,130
2,234,533,271
548,445,521
71,104,020
1,148,308,327
33,896,815
57,996,836
29,997,107
52,983,983
4,163,529,298
8,784,306,154
151,120,000
813,500,000
\$ 9,748,926,154
\$

commonwealth Transportation Fund			(DECREASE)
	\$ 4,205,500,000	\$ 4,752,300,000	\$ 546,800,000
lighway Maintenance & Operating Fund (HMOF)	42,504,565	55,535,702	13,031,137
eneral Fund	55,000,000	170,796,000	115,796,000
ransportation Trust Fund (TTF) and Other State			
Interest Earnings	28,515,000	28,515,000	
Toll Facilities	34,354,020	34,354,020	
Local Revenue Sources	133,131,383	162,294,383	29,163,000
Project Participation - Regional Entities	782,764,066	782,764,066	_
GARVEE Bonds	76,300,000	76,300,000	
Route 58 Bonds	219,304,103	219,304,103	
I-66 Outside the Beltway Concession Fee Payment/Interest	22,094,013	22,094,013	_
Interstate 81 Corridor Improvement Fund	264,686,080	279,186,080	14,500,000
Statewide Interstate Improvement Fund	(39,444,828)	(39,444,828)	—
Special Fund Account for the Highway Construction District Grant Program	100,100,000	100,300,000	200,000
Other Trust Fund Revenue	121,077,476	121,077,476	_
otal TTF and Other Revenue	1,742,881,313	1,786,744,313	43,863,000
riority Transportation Fund (PTF)			
State Revenue	359,020,211	356,671,762	(2,348,449
otal PTF	359,020,211	356,671,762	(2,348,449
ass Through Revenues			
Revenue Dedicated to WMATA Capital Fund	112,103,000	131,120,000	19,017,000
State Revenue for Regional Entities	732,800,000	793,500,000	60,700,000
otal Pass Through Revenues	844,903,000	924,620,000	79,717,000.00
OTAL STATE REVENUES	7,249,809,089	8,046,667,777	796,858,688
ederal Funding Sources			
Federal Highway Administration (FHWA)	1,230,716,097	1,653,029,918	422,313,821
Federal Transit Administration (FTA)	49,228,459	49,228,459	
otal Federal Funding	1,279,944,556	1,702,258,377	422,313,821

Debt Service	 ,235)
Northern Virginia Transportation District 12,604,922 11,427,687 (1,177 Oak Grove Connector 2,128,077 2,128,077 2,128,077 Route 28 8,644,519 8,644,519 8,644,519 Route 58 29,725,222 29,725,222 14,930 GARVEE Bonds 134,881,288 129,951,050 (4,930 CPR Bonds 193,458,698 194,994,559 1,535 Other — — — Total Debt Service 387,449,458 382,877,846 (4,571 Other Agencies & Transfers Trust Fund Management 3,200,876 3,200,876 Support to Other State Agencies (excludes DRPT) 42,304,162 52,304,162 10,000 Indirect Costs 5,128,092 5,128,092 5,128,092 10,000 Maintenance & Operations 1,756,641,898 1,756,641,898 1,756,641,898 1,756,641,898 Financial Assist. to Localities for Ground Transportation - Cities 71,935,383 71,935,383 71,935,383 Total Maintenance & Operations 2,234,533,271 2,234,533,271 2,234,533,271	 ,235)
Oak Grove Connector 2,128,077 2,128,077 2,128,077 Route 28 8,644,519 8,644,519 8,644,519 Route 58 29,725,222 29,725,222 29,725,222 Interstate 81 6,006,732 6,006,732 6,006,732 GARVEE Bonds 134,881,288 129,951,050 (4,930 CPR Bonds 193,458,698 194,994,559 1,535 Other — — — Total Debt Service 387,449,458 382,877,846 (4,571 Other Agencies & Transfers	,235) —
Route 28 8,644,519 8,644,519 Route 58 29,725,222 29,725,222 Interstate 81 6,006,732 6,006,732 GARVEE Bonds 134,881,288 129,951,050 (4,930) CPR Bonds 193,458,698 194,994,559 1,535 Other — — — Total Debt Service 387,449,458 382,877,846 (4,571) Other Agencies & Transfers	_
Route 58 29,725,222 29,725,222 Interstate 81 6,006,732 6,006,732 GARVEE Bonds 134,881,288 129,951,050 (4,930) CPR Bonds 193,458,698 194,94,559 1,535 Other — — — Total Debt Service 387,449,458 382,877,846 (4,571) Other Agencies & Transfers — — — Trust Fund Management 3,200,876 3,200,876 Support to Other State Agencies (excludes DRPT) 42,304,162 52,304,162 10,000 Indirect Costs 5,128,092 5,128,092 5,128,092 10,000 Indirect Costs 50,633,130 60,633,130 10,000 Maintenance & Operations 1,756,641,898 1,756,641,898 Highway System Maintenance 1,756,641,898 1,756,641,898 Financial Assist. to Localities for Ground 71,935,383 71,935,383 Total Maintenance & Operations 2,234,533,271 2,234,533,271 Total Maintenance & Operations 2,234,533,271 2,234,533,271	
Interstate 81 6,006,732 6,006,732 GARVEE Bonds 134,881,288 129,951,050 (4,930 CPR Bonds 193,458,698 194,994,559 1,535 Other	_
GARVEE Bonds 134,881,288 129,951,050 (4,930 CPR Bonds 193,458,698 194,994,559 1,535 Other - - - Total Debt Service 387,449,458 382,877,846 (4,571 Other Agencies & Transfers - - - Trust Fund Management 3,200,876 3,200,876 3200,876 Support to Other State Agencies (excludes DRPT) 42,304,162 52,304,162 10,000 Indirect Costs 5,128,092 5,128,092 5,128,092 Total State Agencies 50,633,130 60,633,130 10,000 Maintenance & Operations 405,955,990 405,955,990 Financial Assist. to Localities for Ground Transportation - Cities Financial Assist. to Localities for Ground Transportation - Counties 71,935,383 71,935,383 71,935,383 Total Maintenance & Operations 2,234,533,271 2,234,533,271 2,234,533,271	_
CPR Bonds 193,458,698 194,994,559 1,535 Other — — — Total Debt Service 387,449,458 382,877,846 (4,571 Other Agencies & Transfers	_
Other	,238)
Total Debt Service387,449,458382,877,846(4,571Other Agencies & TransfersTrust Fund Management3,200,8763,200,876Support to Other State Agencies (excludes DRPT)42,304,16252,304,16210,000Indirect Costs5,128,0925,128,09210,000Total State Agencies50,633,13060,633,13010,000Maintenance & Operations1,756,641,8981,756,641,8981,756,641,898Financial Assist. to Localities for Ground Transportation - Cities71,935,38371,935,38371,935,383Total Maintenance & Operations2,234,533,2712,234,533,2712,234,533,271Tolls, Administration & Other Programs100001000010000	,861
Other Agencies & TransfersTrust Fund Management3,200,876Support to Other State Agencies (excludes DRPT)42,304,1621ndirect Costs5,128,092Total State Agencies50,633,13060,633,13060,633,13010,000Maintenance & OperationsHighway System Maintenance1,756,641,898Financial Assist. to Localities for Ground Transportation - CitiesFinancial Assist. to Localities for Ground Transportation - CountiesTotal Maintenance & OperationsCountiesTotal Maintenance & OperationsFinancial Assist. to Localities for Ground Transportation - CitiesTotal Maintenance & OperationsCountiesTotal Maintenance & OperationsTotal Maintenance & OperationsTotal Maintenance & OperationsCountiesTotal Maintenance & OperationsCountiesCountiesTotal Maintenance & OperationsCountiesCountiesCountiesCountiesCountiesCountiesCountiesCountiesCountiesCountiesC	_
Trust Fund Management3,200,8763,200,876Support to Other State Agencies (excludes DRPT)42,304,16252,304,16210,000Indirect Costs5,128,0925,128,0925Total State Agencies50,633,13060,633,13010,000Maintenance & Operations1,756,641,8981,756,641,8981,756,641,898Financial Assist. to Localities for Ground Transportation - Cities405,955,990405,955,990Financial Assist. to Localities for Ground Transportation - Counties71,935,38371,935,383Total Maintenance & Operations2,234,533,2712,234,533,271Total Maintenance & Operations71,935,38371,935,383	,612)
Trust Fund Management3,200,8763,200,876Support to Other State Agencies (excludes DRPT)42,304,16252,304,16210,000Indirect Costs5,128,0925,128,0925Total State Agencies50,633,13060,633,13010,000Maintenance & Operations1,756,641,8981,756,641,8981,756,641,898Financial Assist. to Localities for Ground Transportation - Cities405,955,990405,955,990Financial Assist. to Localities for Ground Transportation - Counties71,935,38371,935,383Total Maintenance & Operations2,234,533,2712,234,533,271Total Maintenance & Operations71,935,38371,935,383	
Support to Other State Agencies (excludes DRPT)42,304,16252,304,16210,000Indirect Costs5,128,0925,128,09210,000Total State Agencies50,633,13060,633,13010,000Maintenance & Operations1,756,641,8981,756,641,898Highway System Maintenance1,756,641,8981,756,641,898Financial Assist. to Localities for Ground Transportation - Cities405,955,990405,955,990Financial Assist. to Localities for Ground Transportation - Counties71,935,38371,935,383Total Maintenance & Operations2,234,533,2712,234,533,271Tolls, Administration & Other Programs10000	_
Indirect Costs5,128,0925,128,092Total State Agencies50,633,13060,633,13010,000Maintenance & Operations1,756,641,8981,756,641,898Highway System Maintenance1,756,641,8981,756,641,898Financial Assist. to Localities for Ground Transportation - Cities405,955,990405,955,990Financial Assist. to Localities for Ground Transportation - Counties71,935,38371,935,383Total Maintenance & Operations2,234,533,2712,234,533,271Tolls, Administration & Other Programs7010	,000 ²
Total State Agencies50,633,13060,633,13010,000Maintenance & Operations1,756,641,8981,756,641,8981,756,641,898Highway System Maintenance1,756,641,8981,756,641,898Financial Assist. to Localities for Ground Transportation - Cities405,955,990405,955,990Financial Assist. to Localities for Ground Transportation - Counties71,935,38371,935,383Total Maintenance & Operations2,234,533,2712,234,533,271Tolls, Administration & Other Programs7070	
Highway System Maintenance1,756,641,8981,756,641,898Financial Assist. to Localities for Ground Transportation - Cities405,955,990405,955,990Financial Assist. to Localities for Ground Transportation - Counties71,935,38371,935,383Total Maintenance & Operations2,234,533,2712,234,533,271Tolls, Administration & Other ProgramsTotal MaintenanceTotal Maintenance	,000
Highway System Maintenance1,756,641,8981,756,641,898Financial Assist. to Localities for Ground Transportation - Cities405,955,990405,955,990Financial Assist. to Localities for Ground Transportation - Counties71,935,38371,935,383Total Maintenance & Operations2,234,533,2712,234,533,271Tolls, Administration & Other Programs7171	
Financial Assist. to Localities for Ground Transportation - Cities405,955,990405,955,990Financial Assist. to Localities for Ground Transportation - Counties71,935,38371,935,383Total Maintenance & Operations2,234,533,2712,234,533,271Tolls, Administration & Other Programs	_
Transportation - Counties71,935,38371,935,383Total Maintenance & Operations2,234,533,2712,234,533,271Tolls, Administration & Other Programs	_
Tolls, Administration & Other Programs	_
Ground Transportation System Planning and Research 91,149,140 95,618,648 4,469	,508
Environmental Monitoring & Compliance 43,957,252 43,957,252	_
Administrative and Support Services 302,707,781 302,707,781	_
Program Management and Direction 46,161,840 46,161,840	_
Toll Facilities Operations 34,354,020 34,354,020	_
Toll Facility Revolving Account 36,750,000 36,750,000	_
Capital Outlay 60,000,000 60,000,000	_
Total Tolls, Administration & Other Programs615,080,033619,549,5414,469	

DISTRIBUTION OF REVENUE SOURCES	REVISED FY 2022	2nd REVISED FY 2022	INCREASE (DECREASE)
Transit and Rail Funds			
Share of TTF Distribution for Transit	\$ 339,368,434	\$ 494,794,204	5 155,425,770
Transit - Share of administrative costs	(685,308)	(685,308)	_
Other Revenue dedicated to Transit	15,759,375	15,759,375	_
Share of TTF Distribution for Rail	100,516,839	161,345,936	60,829,097
Rail - Share of administrative costs	(176,369)	(176,369)	_
Federal Transit Authority (FTA)	49,228,459	49,228,459	_
CMAQ (without State Match)	22,243,685	22,243,685	_
STP Regional (without State Match)	14,913,598	14,913,598	_
Rail Fund (with prior year adjustments)	_	_	_
Interest Earnings	2,640,000	2,640,000	_
HB1414 Off the Top to Commonwealth Mass Transit Fund	82,185,240	120,000,000	37,814,760
Metro Matters	_	—	—
HB1414 Off the Top to Commonwealth Rail Fund	44,500,000	24,400,000	(20,100,000) 5
Mass Transit Fund-Support from Construction	9,289,320	9,289,320	—
Rail Fund - Support from Construction	87,500,000	87,500,000	_
Priority Transportation	99,605,427	85,105,427	(14,500,000)
Other	62,787,000	61,950,000	(837,000)
Subtotal Transit and Rail Funds	929,675,700	1,148,308,327	218,632,627
Pass Through Revenue for WMATA Capital			
Dedicated Revenue for WMATA Capital Fund	112,103,000	131,120,000	19,017,000
Transfer from NVTD Fund for WMATA Capital Fund	20,000,000	20,000,000	_
Subtotal WMATA Capital Fund	132,103,000	151,120,000	19,017,000
Airports - Share of TTF Distribution	25,785,995	32,269,187	6,483,192
Airports - Share of administrative costs	(47,372)	(47,372)	_
Revision from prior year	_	_	_
Airports - Interest Earnings	175,000	175,000	_
Directed CTF Allocation	800,000	1,500,000	700,000
Total Airport Trust Fund	26,713,623	33,896,815	7,183,192
Ports - Share of TTF Distribution	45,125,492	53,781,979	8,656,487
Ports - Share of administrative costs	(85,143)	(85,143)	_
Revision from prior year	_	_	_
Ports - Interest Earnings	300,000	300,000	_
Directed CTF allocation	2,500,000	4,000,000	1,500,000
Total Port Trust Fund	47,840,349	57,996,836	10,156,487
Department of Motor Vehicles - Share of TTF Distribution	8,963,900	21,512,791	12,548,891
DMV - Share of administrative costs	(15,684)	(15,684)	_
Directed CTF allocation	10,800,000	8,500,000	(2,300,000)
Total DMV	19,748,216	29,997,107	10,248,891
Virginia Commercial Space Flight Authority - Share of TTF Distribution	15,800,000	21,512,791	5,712,791
Space Flight Authority - Share of administrative costs	(28,808)	(28,808)	_
Directed CTF allocation	 800,000	1,500,000	700,000
Total Space Flight Authority	16,571,192	22,983,983	6,412,791

DISTRIBUTION OF REVENUE SOURCES	REVISED FY 2022	1	2nd REVISED FY 2022	(INCREASE (DECREASE)
Pass Through Revenue Allocations					· · · · ·
Central Virginia Transportation Authority Fund	\$ 200,300,000	\$	181,100,000		\$(19,200,000)
Northern Virginia Transportation Authority Fund	329,702,389		383,735,532		54,033,143
Hampton Roads Transportation Fund	203,200,000		230,200,000		27,000,000
Hampton Roads Regional Transit Fund	32,300,000		39,400,000		7,100,000
Total Regional Transportation Programs	765,502,389		834,435,532		68,933,143
Construction					
Financial Assistance to Localities for Ground Transportation	14,912,548		17,476,106		2,563,558
State of Good Repair Program	249,479,115		375,287,827		125,808,712
High Priority Projects Program	249,251,163		304,882,522		55,631,359
Construction District Grant Programs	346,881,805		405,182,522		58,300,717
Specialized State and Federal Programs	2,383,378,652		2,979,764,789		596,386,137
Total Construction	3,243,903,283		4,082,593,766		838,690,483
Special Structures	60,000,000.00		60,000,000		
DISTRIBUTION OF COMMONWEALTH TRANSPORTATION FUNDS	\$ 8,529,753,644	\$	9,718,926,154	\$	1,189,172,510
Agency Funding Summary:					
VDOT	\$ 7,573,496,311	\$	8,476,517,833	\$	903,021,522
Less Support to DRPT	(216,394,747)		(201,894,747)		14,500,000
VDOT (Net)	7,357,101,564		8,274,623,086		917,521,522
DRPT	1,061,778,700		1,299,428,327		237,649,627
Ports	47,840,349		57,996,836		10,156,487
Aviation	26,713,623		33,896,815		7,183,192
DMV	19,748,216		29,997,107		10,248,891
Space Flight Authority	16,571,192		22,983,983		6,412,791
Grand Total	\$ 8,529,753,644	\$	9,718,926,154	\$	1,189,172,510

CTF State Revenue Details

STATE REVENUE SOURCES	REVIS FY 20		2nd REVISED FY 2022	INCREASE (DECREASE)
State Tax on Motor Fuels	\$1,238,	500,000	\$1,282,400,000	\$43,900,000
Road Tax	47,2	200,000	68,200,000	21,000,000
Retail Sales & Use Tax	1,214,	700,000	1,290,200,000	75,500,000
Motor Vehicle Sales and Use Tax	899,0	600,000	1,174,000,000	274,400,000
International Registration Plan	73,9	900,000	124,300,000	50,400,000
Motor Vehicle Licenses	202,9	900,000	234,800,000	31,900,000
Miscellaneous Revenues	17,3	300,000	17,200,000	(100,000)
Motor Vehicle Rental Tax	29,	700,000	40,700,000	11,000,000
Aviation Fuels Tax	2,0	000,000	2,000,000	—
Highway Use Fee	46,0	600,000	52,400,000	5,800,000
Insurance Premium	171,8	800,000	180,700,000	8,900,000
Recordation Tax	57,0	000,000	81,000,000	24,000,000
Total	\$ 4,001,2	200,000 \$	4,547,900,000	\$ 546,700,000

Endnotes

Endnote Number	Description
1	Reflects impact of December 2021 revenue estimate from Department of Taxation.
2	Reflects anticipated FY 2021 General Fund surplus committed to the CTF by the Code of Virginia contingent upon appropriation by the 2022 General Assembly and approval of the Governor.
3	Reflects increased federal funding levels provided under the Infrastructure Investment and Jobs Act (IIJA).
4	Reflects allocation of funds to the Department of Wildlife Resources for efforts to address the loss of wildlife habitat impacted by transportation projects in Hampton Roads.
5	Dedication to Rail was increased previously due to revenue conditions. The Rail component of TTF distribution rebounds to provide for Pre-COVID expectations in FY 2022



Revised Fiscal Year 2022

VDOT Annual Budget January 2022



Table of Contents

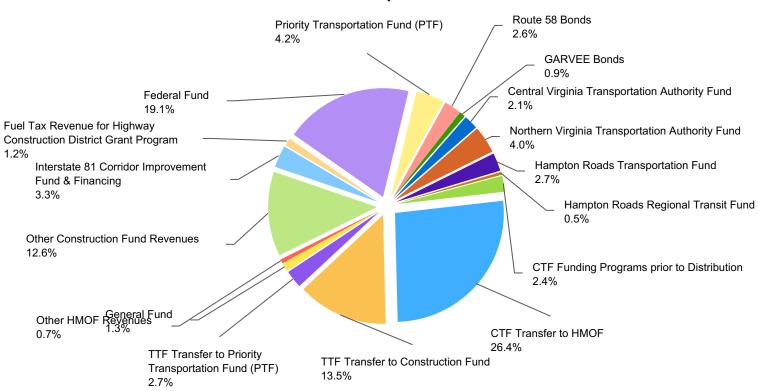
Overview	<u>3</u>
Highway Maintenance and Operating Fund Revenues	<u>6</u>
Commonwealth Transportation Fund & Transportation Trust Fund	<u>7</u>
Other Funds Revenues	<u>8</u>
VDOT Allocations	<u>9</u>
Environmental Monitoring and Evaluation	<u>11</u>
Ground Transportation Planning and Research	<u>12</u>
Highway Construction Programs	<u>13</u>
State of Good Repair Program	<u>14</u>
High Priority Projects Program	<u>14</u>
<u>Construction District Grant Programs</u>	<u>14</u>
Specialized State and Federal Programs	<u>15</u>
Highway Construction Program Management	
Highway System Maintenance	<u>18</u>
Commonwealth Toll Facilities	<u>19</u>
Financial Assistance to Localities	<u>20</u>
Non-Toll Supported Transportation Debt Service	<u>21</u>
Special Structures	<u>22</u>
Administrative and Support Services	<u>23</u>
VDOT Capital Outlay	<u>24</u>
Support to Other State Agencies	<u>25</u>
VDOT Budget Schedule for Fiscal Year 2022	<u>27</u>
Appendix I - Powhite Parkway Extension	<u>29</u>
Appendix I - Coleman Bridge	<u>30</u>
Appendix I - I-66 Inside the Beltway	<u>31</u>
Appendix I - I-64 Express Lanes	<u>32</u>
Index: Acronyms and Terminology	<u>33</u>
Endnotes	<u>34</u>

Overview

The Second Revised Fiscal Year 2022 budget for the Virginia Department of Transportation (VDOT) identifies the estimated revenues and the distribution of the revenues to the related transportation programs. It is based on the state revenue forecast from December 2021 and reflects implementation of federal funding provided under the Infrastructure Investment and Jobs Act (IIJA), as well as \$115.8 million from FY 2021 General Fund surplus committed to the Commonwealth Transportation Fund (CTF) by the Code of Virginia contingent upon appropriation by the 2022 General Assembly and approval of the Governor. The Second Revised VDOT Budget for FY 2022 totals \$8,476,517,833 a 11.9% increase over the Revised FY 2022 VDOT Budget of \$7,573,496,312.

Chapter 1230 created the CTF which serves as the fund to which all statewide transportation revenues are deposited and then distributed to programs and funds. These transportation revenues include: (i) motor vehicles fuels taxes and road taxes for diesel fuel; (ii) vehicle registration fees; (iii) highway use fee; (iv) 0.5% statewide sales and use tax; (v) 0.3% statewide sale and use tax for transportation; (vi) 4.15% percent motor vehicles sales and use tax; (vii) motor vehicle rental tax (10 percent of gross proceeds from rentals for most passenger vehicles); (viii) \$0.03 of the \$0.25 per \$100 of assessed value of the statewide recordation tax; (ix) tax on liquid alternative fuel, set at the rate for gasoline; (x) International Registration Plan fees; and (xi) one-third of the revenue from insurance premium taxes.

VDOT's revenues are provided by dedicated state and federal revenue sources. The major state revenues are estimated by the Department of Taxation and are included in the state's official revenue estimate. VDOT continues to estimate federal revenues based upon information received from Federal Highway Administration (FHWA). The budget also includes the regional revenues provided to the Northern Virginia Transportation Authority, the Hampton Roads Transportation Accountability Commission, and the Central Virginia Transportation Authority.



Source of Transportation Funds



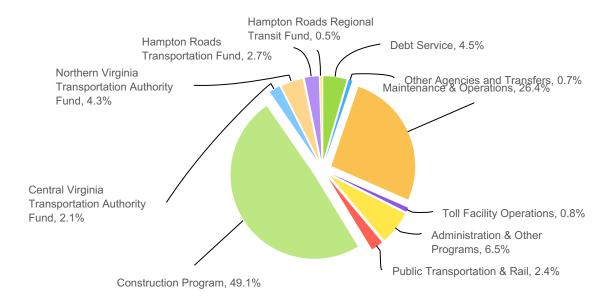
Detailed Sources of Transportation Funds

CTF Funding Programs prior to Distribution	\$ 201,000,000
CTF Transfer to HMOF	2,239,086,459
TTF Transfer to Construction Fund	1,140,177,948
TTF Transfer to Priority Transportation Fund (PTF)	225,884,310
General Fund	108,396,000
Other HMOF Revenues	55,535,702
Other Construction Fund Revenues	1,065,302,834
Interstate 81 Corridor Improvement Fund & Financing	279,186,080
Fuel Tax Revenue for Highway Construction District Grant Program	100,300,000
Federal Fund	1,615,872,635
Priority Transportation Fund (PTF)	356,671,762
Route 58 Bonds	219,304,103
GARVEE Bonds	76,300,000
Subtotal	7,683,017,833
Pass Through Revenues	
Central Virginia Transportation Authority Fund	181,100,000
Northern Virginia Transportation Authority Fund	342,800,000
Hampton Roads Transportation Fund	230,200,000
Hampton Roads Regional Transit Fund	39,400,000
TOTAL	\$ 8,476,517,833

Overview

VDOT's revenues provide funding for debt service, maintenance, administration and construction. This budget reflects the planned use of the revenues available to the agency and also includes the pass through funds to the regions. The following is a summary of the programs by spending category:

Allocations	REVISED FY 2022					
Debt Service	\$387,449,459	\$382,877,846	\$(4,571,613)			
Other Agencies and Transfers	50,633,130	60,633,130	10,000,000	1		
Maintenance & Operations	2,234,533,271	2,234,533,271	—			
Toll Facility Operations	71,104,020	71,104,020	—			
Administration & Other Programs	543,976,013	548,445,521	4,469,508			
Public Transportation & Rail	216,394,747	201,894,747	(14,500,000)	2		
Construction Program	3,316,605,672	4,163,529,298	846,923,626	3		
Subtotal	\$6,820,696,312	\$7,663,017,833	\$842,321,521			
Pass Through Revenues						
Central Virginia Transportation Authority Fund	200,300,000	181,100,000	(19,200,000)			
Northern Virginia Transportation Authority Fund	317,000,000	362,800,000	45,800,000			
Hampton Roads Transportation Fund	203,200,000	230,200,000	27,000,000			
Hampton Roads Regional Transit Fund	32,300,000	39,400,000	7,100,000			
TOTAL	\$7,573,496,312	\$8,476,517,833	\$903,021,521	J		



The Highway Maintenance and Operating Fund (HMOF) is one of VDOT's major funds. The HMOF is intended to provide for the agency's maintenance, operations and administrative needs. Since Fiscal Year 2002, the HMOF has required transfers from the Construction Fund to cover the budgetary needs of the fund. With the updated revenue assumptions for the current year, this transfer will reverse direction and the HMOF will provide \$57.5 million to the Construction Fund, representing revenue in excess of budgetary allocations needed. Starting with Fiscal Year 2021, the HMOF is funded by a transfer from the Commonwealth Transportation Fund (CTF) as a result of Chapter 1230. This shift from dedicated revenue sources to a transfer of revenues deposited into the CTF, as well as the crossover reversal from HMOF to the Construction Fund, is demonstrated in the chart below.

HMOF Revenue Sources	REVISED FY 2022	2nd REVISED FY 2022	Difference
CTF Transfer to HMOF	\$ 2,085,900,000	\$ 2,239,086,459	\$ 153,186,459
Miscellaneous Revenues	17,300,000	17,200,000	(100,000)
Other Revenue	25,204,565	38,335,702	13,131,137
Subtotal	\$ 2,128,404,565	\$ 2,294,622,161	\$ 166,217,596
Transfer from Construction	108,704,104	(57,513,492)	(166,217,596)
Total	\$ 2,237,108,669	\$ 2,237,108,669	\$ —

Commonwealth Transportation Fund & Transportation Trust Fund

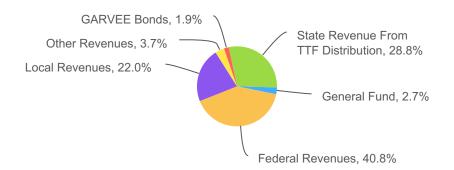
Chapter 1230 amends the allocation of funds. Before funds are distributed between the Transportation Trust Fund and the Highway Maintenance and Operating Fund (HMOF), (i) \$40 million annually will be deposited into the Route 58 Corridor Development Fund; (ii) \$40 million annually will be deposited into the Northern Virginia Transportation District Fund; and (iii) \$80 million annually (as adjusted annually based on changes in consumer price index for urban consumers) will be deposited into the Special Structure Fund. Enactment Clause 11 of Chapter 1230 provides the Commonwealth Transportation Board the ability to take actions deemed necessary in fiscal years 2021, 2022, and 2023 to ensure funds for modal programs and the highway maintenance and operating fund are at least equal to the amounts provided for in the six-year financial plan for the Commonwealth Transportation Fund as in effect on January 1, 2020. With the revision, planned Omnibus Transportation Bill investments are restored to pre-COVID expectations. The following table provides details on revised distributions for Fiscal Year 2022.

Construction Fund Revenue Sources	REVISED FY 2022	2	2nd REVISED FY 2022	Difference
Distributed to Route 58 Corridor Fund	\$ 40,000,000	\$	40,000,000	\$ —
Distributed to Northern Virginia Transportation District Fund	40,000,000		40,000,000	—
Distributed to Oak Grove Fund	1,000,000		1,000,000	—
Distributed to TTF for Support	1,034,395		1,034,395	—
Distributed for Omnibus Programs	90,000,000		120,000,000	30,000,000
Total	\$ 172,034,395	\$	202,034,395	\$ 30,000,000

The following table identifies the construction fund revenues by major source.

Construction Fund Revenue Sources	REVISED FY 2022	2nd REVISED FY 2022	Difference
State Revenue From TTF Distribution	\$ 1,033,919,705	\$ 1,140,177,948	\$ 106,258,243
General Fund	22,600,000	108,396,000	85,796,000
Federal Revenues	1,193,558,814	1,615,872,635	422,313,821
Local Revenues	842,853,270	872,853,270	30,000,000
Other Revenues	147,130,693	147,130,693	_
GARVEE Bonds	76,300,000	76,300,000	—
Total	\$ 3,316,362,482	\$ 3,960,730,546	\$ 644,368,064

Construction Fund Revenue by Source, FY 2022



VDOT manages a number of special funds. Each special fund receives dedicated revenues to be used to support the mission of the program.

Other Fund Revenues	REVISED FY 2022	2nd REVISED FY 2022	Difference
Regional Transportation Funds	\$ 732,800,000	\$ 793,500,000	\$ 60,700,000
Interstate 81 Corridor Improvement Fund	264,686,080	279,186,080	14,500,000
Fuel Tax Revenue for the Special Fund Account for the Highway Construction District Grant Program	100,100,000	100,300,000	200,000
Powhite Parkway Extension Toll Revenue	11,000,000	11,000,000	—
Coleman Bridge Toll Revenue	6,000,000	6,000,000	—
I-66 Inside the Beltway Toll Revenue	15,216,600	15,216,600	—
I-64 Express Lanes Toll Revenue	2,137,420	2,137,420	—
Northern VA Transportation District (NVTD)	7,020,640	7,020,640	—
Oak Grove	1,128,077	1,128,077	—
Priority Transportation Fund (PTF)	581,108,622	570,492,932	(10,615,690)
Transportation Partnership Opportunity Fund	10,066,667	10,066,667	—
Route 58	219,304,103	219,304,103	—
Route 28	8,644,519	8,644,519	—
Other	18,197,231	18,197,231	—
Total	\$ 1,977,409,959	\$ 2,042,194,269	\$ 64,784,310
Total Construction Major Sources		 	
(page 7)	3,316,362,482	3,960,730,546	644,368,064
Transfer to HMOF	(108,704,104)	57,513,492	166,217,596
Total Construction Fund	\$ 5,185,068,337	\$ 6,060,438,307	\$ 875,369,970

VDOT Program Descriptions and Allocations

	REVISED FY 2022		REVISED Y 2022	INCREASE DECREASE)
Environmental Monitoring and Evaluation (514)	\$ 43,957,252	\$	43,957,252	\$ —
Ground Transportation Planning and Research (602)	91,149,140		95,618,648	4,469,508
Highway Construction Programs (603)	3,275,152,575	4,1	11,279,500	836,126,925
Highway System Maintenance (604)	1,756,641,898	1,7	56,641,898	—
Commonwealth Toll Facilities (606)	71,104,020		71,104,020	—
Financial Assistance to Localities (607)	1,258,306,310	1,3	29,803,011	71,496,701
Non-Toll Supported Transportation Debt Service (612)	387,449,459	3	82,877,846	(4,571,613)
Special Structures (614)	60,000,000		60,000,000	—
Administrative and Support Services (699)	302,707,781	3	02,707,781	—
VDOT Capital Outlay (998)	60,000,000		60,000,000	—
Support to Other State Agencies	50,633,130		60,633,130	10,000,000
Support to DRPT Programs	216,394,747	2	01,894,747	(14,500,000)
Total	\$ 7,573,496,312	\$8,4	76,517,833	\$ 903,021,521

The following table summarizes VDOT's budget by the major budgetary programs.

The Environmental Program consists of the following service areas:

Environmental Monitoring and Compliance for Highway Projects (514008) - To provide efforts to evaluate, monitor and maintain the quality of the state's natural resources as part of a balanced consideration of environmental and transportation needs. VDOT's wetland mitigation program is funded in this service area.

Environmental Monitoring Program Management and Direction (514009) - To provide activities related to the management and direction of the program. Adequate and effective management and direction is critical to the success of the program.

<u>Municipal Separate Storm Sewer System Compliance Activities (514010)</u> - To provide efforts to address storm water discharges, including the related operational and maintenance activities, to meet Total Maximum Daily Load reduction targets. VDOT's current Municipal Separate Storm Sewer System (MS4) permit requires VDOT to reduce its pollutant load allocation to the Chesapeake Bay.

ENVIRONMENTAL MONITORING & EVALUATION (514)	-	REVISED FY 2022	2nd REVISED FY 2022	INCREASE (DECREASE)
Environmental Monitoring & Compliance for Highway Projects (514008)	ç	\$10,873,613	\$10,873,613	\$ —
Environmental Monitoring Program Management (514009)		3,595,685	3,595,685	
Municipal Separate Storm Sewer System Compliance Activities (514010)		29,487,954	29,487,954	_
TOTAL ENVIRONMENTAL MONITORING & EVALUATION	\$	43,957,252	\$ 43,957,252	\$ —
TTF		43,957,252	43,957,252	

Ground Transportation Planning and Research is comprised of:

<u>Ground Transportation System Planning (602001)</u> - To provide efforts to lead and plan a comprehensive system of ground transportation, including the planning of particular ground transportation projects through surveying, mapping and studies. These studies are the basis for decisions on proposed highway plans, programs and projects, as well as other travel modes and routes throughout Virginia.

<u>Ground Transportation System Research (602002)</u> - To provide efforts devoted to the planning and delivery of a comprehensive ground transportation research, development, consulting and technology transfer program covering the areas of transportation system operations, maintenance, structural design and construction, materials and specifications, safety, environmental stewardship, finance and policy.

<u>Ground Transportation Program Management and Direction (602004)</u> - To provide activities related to the management and direction of the program. Adequate and effective management and direction is critical to the success of the program.

PLANNING & RESEARCH (602)	REVISED FY 2022	2	nd REVISED FY 2022	INCREASE DECREASE)
Ground Transportation System Planning (602001)	\$ 73,335,252	\$	77,804,760	\$ 4,469,508
Ground Transportation System Research (602002)	13,471,811		13,471,811	
Ground Transportation Program Management (602004)	4,342,077		4,342,077	
TOTAL PLANNING & RESEARCH	\$ 91,149,140	\$	95,618,648	\$ 4,469,508
HMOF	16,990,331		16,990,331	_
CONSTRUCTION	53,832,904		53,832,904	—
FEDERAL	20,325,905		24,795,413	4,469,508

For Fiscal Year 2022, the funding made available for distribution is distributed via the formula outlined in the Code of Virginia, § 33.2-358. With the enactment of Chapter 1230, funds are distributed to the following programs: State of Good Repair Program, High Priority Projects Program, Construction District Grant Program, Interstate Operations and Enhancement Program, and Virginia Highway Safety Improvement Program. Enactment Clause 11 of Chapter 1230 provides the Commonwealth Transportation Board the ability to take actions deemed necessary in fiscal years 2021, 2022, and 2023 to ensure funds for modal programs and the highway maintenance and operating fund are at least equal to the amounts provided for in the six-year financial plan for the Commonwealth Transportation Fund as in effect on January 1, 2020. The following table provides details on distributions for Fiscal Year 2022.

The budget also contains a significant application of Toll Credits that are used as "soft match" to meet the nonfederal share matching requirements. The federal share on most projects in the future can effectively be increased up to 100 percent. However, the use of soft match does not increase the federal funding available to Virginia.

[DEVICED	2nd REVISED		
CONSTRUCTION (603)		REVISED FY 2022	FY 2022	(INCREASE DECREASE)
State of Good Repair Program (603020)	\$	249,479,115	\$ 375,287,827	\$	125,808,712
High Priority Projects Program(603021)		249,251,163	304,882,522		55,631,359
Construction District Grant Programs (603022)		346,881,805	405,182,522		58,300,717
Specialized State and Federal Programs (603023)	2	2,383,378,652	2,979,764,789		596,386,137
Construction Management (603015)		46,161,840	46,161,840		_
TOTAL CONSTRUCTION	\$3	3,275,152,575	\$4,111,279,500	\$	836,126,925
CONSTRUCTION	1	,604,658,692	1,928,645,032		323,986,340
FEDERAL		668,848,360	1,089,315,709		420,467,349
I-81 CORRIDOR IMPROVEMENT FUND		258,679,348	273,179,348		14,500,000
STATEWIDE INTERSTATE IMPROVEMENT FUND - PRIOR YEAR ADJUSTMENT		(39,444,828)	(39,444,828))	_
SPECIAL FUND ACCOUNT FOR CONSTRUCTION DGP		100,100,000	100,300,000		200,000
PTF		307,608,622	307,608,622		—
TPOF		10,046,154	20,046,154		10,000,000
BONDS		_	—		—
VTIB		15,333,333	15,333,333		—
GARVEE BONDS		76,300,000	76,300,000		_
CONCESSION FEE FUND		844,013	844,013		_
GENERAL FUND		22,600,000	88,396,000		65,796,000
ROUTE 58		229,366,183	249,578,881		20,212,698

STATE OF GOOD REPAIR PROGRAM (603020)

The purpose of the State of Good Repair Program service area is to allocate funds to state of good repair purposes for reconstruction and replacement of structurally deficient state and locally owned bridges and reconstruction and rehabilitation of pavement on the Interstate System and primary state highway system determined to be deteriorated by the Board, including municipality-maintained primary extensions. (Code of Virginia §33.2-369)

STATE OF GOOD REPAIR PROGRAM (603020)	REVISED FY 2022	2	nd REVISED FY 2022	INCREASE (DECREASE)
TOTAL STATE OF GOOD REPAIR	\$ 249,479,115	\$	375,287,827	\$ 125,808,712
CONSTRUCTION	133,820,047		232,683,259	98,863,212
FEDERAL	115,659,068		142,604,568	26,945,500

HIGH PRIORITY PROJECTS PROGRAM (603021)

The purpose of the High Priority Projects Program service area is to allocate funds to the established program for projects and strategies that address a transportation need identified for a corridor of statewide significance or a regional network in the Statewide Transportation Plan pursuant to Code of Virginia §33.2-353. From funds allocated to this program, the Board shall allocate funds to the Innovation and Technology Transportation Fund, provided that the allocation shall not exceed \$25 million annually. (Code of Virginia §33.2-370)

HIGH PRIORITY PROJECTS PROGRAM (603021)	REVISED FY 2022	2	2nd REVISED FY 2022	INCREASE (DECREASE)
TOTAL HIGH PRIORITY PROJECTS	\$ 249,251,163	\$	304,882,522	\$ 55,631,359
CONSTRUCTION	101,353,566		154,951,832	53,598,266
FEDERAL	81,998,290		93,673,914	11,675,624
GARVEE	65,899,307		56,256,776	(9,642,531)

CONSTRUCTION DISTRICT GRANT PROGRAMS (603022)

The purpose of the Construction District Grant Programs service area is to allocate funds to the established grant program in each highway construction district to fund projects and strategies that address a need in the Statewide Transportation Plan developed pursuant to Code of Virginia §33.2-353. In accordance with §33.2-359, the Commonwealth Transportation Board shall allocate funds to improve nonsurface treated secondary highways that carry 50 or more vehicles per day. This allocation shall not exceed \$25 million annually (Code of Virginia, §33.2-371).

CONSTRUCTION DISTRICT GRANT PROGRAMS (603022)	REVISED FY 2022	2	2nd REVISED FY 2022	INCREASE (DECREASE)
TOTAL CONSTRUCTION DISTRICT GRANT	\$ 346,881,805	\$	405,182,522	\$ 58,300,717
CONSTRUCTION	129,655,711		120,808,231	(8,847,480)
SPECIAL FUND ACCOUNT FOR CONSTRUCTION DGP	100,100,000		100,300,000	200,000
FEDERAL	106,725,401		164,031,067	57,305,666
GARVEE	10,400,693		20,043,224	9,642,531

SPECIALIZED STATE AND FEDERAL PROGRAMS (603023)

The purpose of the Specialized State and Federal Programs service area is to allocate funds to State and Federal Construction Programs that are not components of the other funding distributions. The Federal programs that are exempt from the distribution process are outlined in § 33.2-214.1 of the Code of Virginia (Statewide prioritization process for project selection). These include Congestion Mitigation and Air Quality (CMAQ) funding, Regional Surface Transportation Program funding, and Safety funding. The service area will also allocate bond programs and the state and local components of Revenue Sharing. Anticipated funding from regional entities for projects is also allocated in this service area.

SPECIALIZED STATE AND FEDERAL PROGRAMS (603023)	REVISED FY 2022	2nd REVISED FY 2022	(INCREASE (DECREASE)
CMAQ & State Match	\$ 40,804,913	\$ 46,282,311	\$	5,477,398
Open Container	20,919,874	24,987,205		4,067,331
Participating Project Costs	60,000,000	60,000,000		—
Project Participation from HRTAC	—	—		—
HRTAC Participation for Hampton Roads Bridge-Tunnel Expansion Project	584,212,963	584,212,963		_
Project Participation from NVTA	138,551,103	138,551,103		—
Route 58 Bonds	218,391,183	218,391,183		—
Revenue Sharing	220,210,334	280,210,334		60,000,000
Safety & Soft Match	66,318,635	149,616,262		83,297,627
STP Set-aside	23,246,788	36,779,452		13,532,664
STP Regional & State Match	83,917,886	102,972,300		19,054,414
Tele Fees	9,483,037	9,483,037		—
I-66 Outside the Beltway Concession Fee/Interest Earnings	844,013	844,013		_
Interstate 81 Corridor Improvements	258,679,348	273,179,348		14,500,000
Statewide Interstate Improvements	99,071,695	188,852,162		89,780,467
STP Set-aside State Match	—	2,785,506		2,785,506
Highway Improvement Program - CRSSA	37,995,585	37,995,585		—
Improvements to I-64 HRELN	93,100,000	93,100,000		—
PTF for Safety	10,000,000	10,000,000		—
PTF for Construction Projects	297,608,622	297,608,622		—
Carbon Reduction Program and State Match	—	38,372,011		38,372,011
PROTECT	—	45,279,913		45,279,913
Bridge	—	91,249,422		91,249,422
Bridge - Off System	—	16,102,839		16,102,839
Electric Vehicles	—	21,275,226		21,275,226
HSIP to Vulnerable Users	—	12,663,454		12,663,454
Regional Trails	—	25,796,000		25,796,000
ATI	—	20,000,000		20,000,000
I-64 Gap between exit 205 and exit 234	—	20,000,000		20,000,000
Other	120,022,673	133,174,538		13,151,865
TOTAL SPECIALIZED STATE AND FEDERAL PROGRAMS (60323)	\$ 2,383,378,652	\$ 2,979,764,789	\$	596,386,137

SPECIALIZED STATE AND FEDERAL PROGRAMS (603023)	REVISED FY 2022	2nd REVISED FY 2022	INCREASE (DECREASE)
CONSTRUCTION	1,193,667,528	1,374,039,870	180,372,342
FEDERAL	364,465,601	689,006,160	324,540,559
I-81 CORRIDOR IMPROVEMENT FUND	258,679,348	273,179,348	14,500,000
STATEWIDE INTERSTATE IMPROVEMENT FUND - PRIOR YEAR ADJUSTMENT	(39,444,828)	(39,444,828)	_
NVTD	—	1,177,236	1,177,236
GENERAL FUND	22,600,000	88,396,000	65,796,000
PTF	307,608,622	307,608,622	—
CONCESSION FEE FUND	844,013	844,013	—
OTHER BOND PROGRAMS/FUNDS	249,578,881	249,578,881	—
VTIB	15,333,333	15,333,333	_
TPOF	10,046,154	20,046,154	10,000,000
TOTAL SPECIALIZED STATE AND FEDERAL PROGRAMS (60323)	\$2,383,378,652	\$2,979,764,789	\$596,386,137

CONSTRUCTION MANAGEMENT (603015)

The purpose of the construction management program is to provide activities related to the management and direction of the program. Adequate and effective management and direction is critical to the success of the program.

CONSTRUCTION MANAGEMENT (603015)		REVISED FY 2022	2nd REVISED	INCREASE (DECREASE)
TOTAL CONSTRUCTION MANAGEMENT		\$46,161,840	\$46,161,840	\$ —
	TTF	46,161,840	46,161,840	_

The maintenance program consists of:

Interstate Maintenance (604001) - To preserve the public's investment through the delivery of an effective and efficient statewide maintenance program to protect and enhance the transportation infrastructure and the safety of the traveling public.

<u>Primary Maintenance (604002)</u> - To preserve the public's investment through the delivery of an effective and efficient statewide maintenance program to protect and enhance the transportation infrastructure and the safety of the traveling public.

<u>Secondary Maintenance (604003)</u> - To preserve the public's investment through the delivery of an effective and efficient statewide maintenance program to protect and enhance the transportation infrastructure and the safety of the traveling public.

<u>**Transportation Operations Services (604004)</u></u> - To improve mobility, safety, travel time reliability and security on the transportation system through the deployment of a variety of operational strategies including regional smart traffic centers, emergency services, traveler services, congestion management and traffic signalization optimization.</u>**

<u>Highway Maintenance Program Management and Direction (604005)</u> - To provide activities related to the management and direction of the program. Adequate and effective management and direction is critical to the success of the program.

HIGHWAY SYSTEM MAINTENANCE (604)		REVISED FY 2022	2	nd REVISED FY 2022	(INCREASE DECREASE)
Interstate Maintenance (604001)	\$	336,098,854	\$	336,098,854	\$	—
Primary Maintenance (604002)		504,798,771		504,798,771		—
Secondary Maintenance (604003)		560,697,117		560,697,117		_
Transportation Operations Services (604004)		272,035,360		272,035,360		—
Highway Maintenance Program Management & Direction (604005)		83,008,796		83,008,796		_
TOTAL HIGHWAY SYSTEM MAINTENANCE	\$1	,756,641,898	\$1	,756,641,898	\$	—
HMOF	1	,394,259,930	1	,394,259,930		—
FEDERAL		362,381,968		362,381,968		—

Commonwealth Toll Facilities

Revenues collected from toll facilities contribute to Virginia's safe and effective transportation system. Of these facilities, four are currently owned and operated by VDOT: Powhite Parkway Extension Toll Road in Chesterfield County, George P. Coleman Bridge in Gloucester County, I-66 Inside the Beltway and I-64 Express Lanes.

Toll Facility Acquisition and Construction (606001) - To provide for efforts to acquire and construct ground transportation toll facilities.

Toll Facility Debt Service (606002) -To provide for the debt service requirements of the debt-financed toll facilities. The bond indentures for the toll facilities require the Commonwealth Transportation Board (CTB) to set toll rates for all classes of vehicles which will provide sufficient net revenues to meet the facility's obligations. Toll roads are typically constructed with debt financing and the subsequent toll collection revenues are used for debt service payments. The remaining state-owned facility collecting tolls to pay debt service on outstanding bonds is the George P. Coleman Bridge located between Gloucester and York counties. The bonds issued to finance the Powhite Parkway Extension have been retired, but the toll revenues are needed to repay the outstanding debts of the facility owed to VDOT and Chesterfield County.

<u>Toll Facility Maintenance and Operation (606003)</u> - To provide for the operational costs of the four toll facilities operated by VDOT: the George P. Coleman Bridge and the Powhite Parkway Extension Toll Road, I-66 Inside the Beltway facility and I-64 Express Lanes. All operating costs associated with that facility are to be paid out of the revenues generated by that facility. Customer service and toll collection are toll facilities' main operations.

<u>Toll Facilities Revolving Fund (606004)</u> - To provide a method to finance and/or refinance existing and potential toll facilities. Funds allocated from the Toll Facilities Revolving Account intended for planned or operating toll facilities are considered advance funding and are expected to be repaid to the Toll Facilities Revolving Account.

COMMONWEALTH TOLL FACILITIES (606)	REVISED FY 2022	2	nd REVISED FY 2022	INCREASE DECREASE)
Acquisition & Construction (606001)	\$ 	\$	—	\$ —
Debt Service (606002)			—	—
Maintenance & Operations (606003)	34,354,020		34,354,020	—
Toll Facilties Revolving (606004)	36,750,000		36,750,000	—
TOTAL TOLL FACILITIES	\$ 71,104,020	\$	71,104,020	\$ —
POWHITE	11,000,000		11,000,000	—
COLEMAN	6,000,000		6,000,000	—
I-66 INSIDE THE BELTWAY	15,216,600		15,216,600	—
I-64 EXPRESS LANES	2,137,420		2,137,420	—
TOLL FACILTIES REVOLVING	36,750,000		36,750,000	—

Financial Assistance to Localities consists of:

Financial Assistance for City Road Maintenance (607001) - To provide monetary support to localities for capital improvements and/or maintenance of roads and/or transportation facilities. Direct financial assistance is provided to 84 cities and towns to maintain, operate, and improve their arterial and collector roads and local streets. The level of assistance to the respective local governments for maintenance expenditures is based on the number of qualifying lane-miles in each locality and available funding.

Financial Assistance for County Road Maintenance (607002) - Provide monetary support in lieu of maintenance services to localities for road maintenance and upkeep where such localities have elected to maintain their own highway systems. Currently, Henrico and Arlington maintain their own roads.

Financial Assistance for Planning, Access Roads, and Special Projects (607004) - To manage and distribute funding for recreational and industrial access programs and the Metropolitan Planning federal grant program. The Recreational Access Program provides funding for roads and bikeways to new or expanding non-federal, non-commercial public parks and historic sites. Access roads for qualifying airports and industrial sites, and access tracks for qualified rail users are provided through VDOT's Industrial, Airport, and Rail Access Fund. The Metropolitan Planning Grants are federal funds available to support activities undertaken by Metropolitan Planning Organizations (MPOs) to develop long-range transportation plans and transportation improvement programs.

Distribution of Northern Virginia Transportation Authority Fund Revenues (607006) - To transfer state regional tax revenues to the Northern Virginia Transportation Authority to fund local and regional transportation projects.

Distribution of Hampton Roads Transportation Fund Revenues (607007) - To transfer state regional tax revenues to the Hampton Roads Transportation Accountability Commission to fund local and regional transportation projects.

Distribution of Central Virginia Transportation Authority Fund Revenues (607010) - To transfer state regional tax revenues to the Central Virginia Transportation Authority to fund local and regional transportation projects.

FINANCIAL ASSISTANCE TO LOCALITIES (607)	REVISED FY 2022	2nd REVISED FY 2022	INCREASE (DECREASE)
Financial Assistance for City Road Maintenance (607001)	\$ 405,955,990	\$ 405,955,990	\$ —
Financial Assistance for County Road Maintenance (607002)	71,935,383	71,935,383	—
Financial Assistance for Planning, Access Roads, & Special Projects (607004)	14,912,548	17,476,106	2,563,558
Distribution of Northern Virginia Transportation Authority Fund Revenues (607006)	329,702,389	383,735,532	54,033,143
Distribution of Hampton Roads Transportation Fund Revenues (607007)	235,500,000	269,600,000	34,100,000
Distribution of Central Virginia Transportation Authority Fund Revenues (607010)	200,300,000	181,100,000	(19,200,000)
TOTAL FINANCIAL ASSISTANCE TO LOCALITIES	\$1 258 306 310	\$1,329,803,011	\$ 71,496,701
HMOF	· · · ·	477,891,373	φ /1, 4 30,701
CONSTRUCTION		28,983,143	8,489,499
FEDERAL	7,121,293	9,428,495	2,307,202
CENTRAL VIRGINIA TRANSPORTATION FUND	200,300,000	181,100,000	(19,200,000)
NORTHERN VIRGINIA TRANSPORTATION FUND	317,000,000	362,800,000	45,800,000
HAMPTON ROADS TRANSPORTATION FUND	203,200,000	230,200,000	27,000,000
HAMPTON ROADS REGIONAL TRANSIT FUND	32,300,000	39,400,000	7,100,000

Non-Toll Supported Transportation Debt Service consists of:

<u>Highway Transportation Improvement District Debt Service (612001)</u> - To provide for the debt service requirements of the bonds sold to finance transportation improvements in special tax districts. There is currently only one such district, the State Route 28 Highway Transportation Improvement District in Fairfax and Loudoun counties.

Designated Highway Corridor Debt Service (612002) - To provide for the debt service requirements of the bonds sold to finance transportation improvements in special designated highway corridors. The Commonwealth Transportation Board has issued transportation revenue bonds for the U.S. Route 58 Corridor Development Program, the City of Chesapeake Oak Grove Connector Project, and the Northern Virginia Transportation District (NVTD) Program.

<u>Commonwealth Transportation Capital Projects Bond Act Debt Service (612004)</u> - To provide for the debt service requirements of the bonds sold to finance transportation improvements under the Commonwealth Transportation Capital Projects Bond Act.

Federal Transportation Grant Anticipation Revenue Notes Debt Service (612005) - To provide for the debt service requirements of the bonds sold as Federal Transportation Grant Anticipation Revenue bonds (GARVEEs).

<u>I-81 Debt Service (612006)</u> - To provide for the debt service requirements of the bonds sold to finance transportation improvements on the Interstate 81 Corridor.

Non-Toll Supported Transportation Debt Service (612)	REVISED FY 2022	2	nd REVISED FY 2022	INCREASE DECREASE)
Highway Transportation Improvement Debt Service (612001)	\$ 8,644,519	\$	8,644,519	_
Designated Highway Corridor Debt Service (612002)	44,458,222		43,280,986	(1,177,236)
Commonwealth Transportation Capital Projects Bond Act Debt Service (612004)	193,458,698		194,994,559	1,535,861
Federal Transportation Grant Anticipation Revenue Notes Debt Service (612005)	134,881,288		129,951,050	(4,930,238)
I-81 Debt Service (612006)	6,006,732		6,006,732	
TOTAL NON-TOLL SUPPORTED DEBT SERVICE	\$ 387,449,459	\$	382,877,846	\$ (4,571,613)
NVTD	12,604,923		11,427,687	(1,177,236)
OAK GROVE	2,128,077		2,128,077	—
ROUTE 28	8,644,519		8,644,519	—
CPR BONDS	193,458,698		194,994,559	1,535,861
ROUTE 58	29,725,222		29,725,222	—
FEDERAL	134,881,288		129,951,050	(4,930,238)

Statewide Special Structures (614000) - Special Structures are very large, indispensable and unique bridges and tunnels identified by the Commissioner of Highways and approved by the Commonwealth Transportation Board. The General Assembly declares it to be in the public interest that the maintenance, rehabilitation, and replacement of special structures in the Commonwealth occur timely as to provide and protect a safe and efficient highway system. The Board is establishing a program for the maintenance, rehabilitation, and replacement of special structures in the Commonwealth. With the assistance of the Department of Transportation, the Board developed and will maintain a plan for the maintenance, rehabilitation, and replacement of special structures in the Commonwealth.

VDOT SPECIAL STRUCTURES	REVISED FY 2022	2	nd REVISED FY 2022	INCREASE (DECREASE)
TOTAL VDOT SPECIAL STRUCTURES	\$ 60,000,000	\$	60,000,000	\$ —
SPECIAL STRUCTURES	60,000,000		60,000,000	_

Administrative and Support Services is comprised of:

<u>General Management and Direction (699001)</u> - To provide for the general administrative management, direction and support activities of VDOT. This includes, but is not limited to, accounting services, human resources, succession planning, health and safety services, procurement, facilities management, management studies, policy analysis, process improvements, performance management, internal auditing, innovative financing, financial planning services and oversight of compensation programs for all VDOT employees.

Information Technology Services (699002) - To provide for administrative management, direction and infrastructure support for tasks including, but not limited to, automated data processing services for citizens and visitors to the Commonwealth, Virginia's legislative bodies, other state and local government agencies as well as its own Department of Transportation employees.

Facilities and Grounds Management Services (699015) - To provide physical plant maintenance needs to VDOT facilities. This maintenance work is considered ordinary or routine nature and includes the cost of labor, equipment and materials to make minor repairs to utilities such as plumbing, heating, and electrical; and the maintenance of driveways, parking lots, and yards. The service area also funds small renovation/alteration projects that cost no more than \$10,000.

Employee Training and Development (699024) - To provide Employee Training and Development services to VDOT. This includes traditional classroom training and related development activities and tuition reimbursement.

ADMINISTRATIVE & SUPPORT SERVICES (699)	REVISED FY 2022	2	nd REVISED FY 2022	INCREASE DECREASE)
General Management & Direction (699001)	\$ 163,937,254	\$	163,937,254	\$ —
Information Technology Services (699002)	105,791,557		105,791,557	—
Facilities and Grounds Management Services (699015)	20,540,895		20,540,895	_
Employee Training & Development (699024)	12,438,075		12,438,075	—
TOTAL ADMINISTRATIVE & SUPPORT SERVICES	\$ 302,707,781	\$	302,707,781	\$ _
HMOF	301,673,386		301,673,386	_
CONSTRUCTION	1,034,395		1,034,395	—

VDOT Capital Outlay (998)

Capital Outlay funding is provided to support the agency's building and renovation needs as well as Maintenance Reserve needs. This funding may be used for acquisition of real property (including buildings or plant) or machinery or equipment, new construction, and improvements related to state-owned real property, buildings, plant, machinery or equipment (including plans therefore), as defined in the Code of Virginia. All capital outlay projects must be approved by the Governor and General Assembly via the Six-Year Capital Improvement Plan and the Biennial Budget. VDOT receives direction from the Department of Planning and Budget and the Department of General Services on the development and execution of the Capital Outlay Program.

VDOT CAPITAL OUTLAY (998)	REVISED FY 2022	2	nd REVISED FY 2022	INCREASE (DECREASE)
TOTAL VDOT CAPITAL OUTLAY	\$ 60,000,000	\$	60,000,000	\$ —
CONSTRUCTION	60,000,000		60,000,000	

VDOT provides funding to other agencies to cover support activities and services related to the transportation programs.

SUPPORT TO OTHER STATE AGENCIES	REVIS FY 20		2r	nd REVISEI FY 2022	D	INCREASE (DECREASE)
Transportation Appropriation to Other Agencies						
Department of Education S	\$ 2 [°]	79,612	\$	279,61	2 \$	\$
Marine Resources Commission	3	13,768		313,76	8	—
Secretary of Transportation	9	53,895		953,89	5	—
Department of State Police	9,08	33,587		9,083,58	7	—
Department of Minority Business Enterprise	1,64	40,575		1,640,57	5	—
Department of Historic Resources	1	15,642		115,64	2	_
Department of Emergency Management	1,29	95,713		1,295,71	3	_
Department of Motor Vehicles	14,3	37,417		14,387,41	7	_
Department of Treasury	18	35,187		185,18	7	_
Virginia Liaison Office	10	64,267		164,26	7	_
Department of Wildlife Resources		_		10,000,00	0	10,000,000
Office of the State Inspector General	2,08	33,846		2,083,84	6	_
SUBTOTAL	30,5	03,509		40,503,50	9	10,000,000
Transfers to the General Fund						
Department of General Services	3	38,254		388,25	4	_
Department of Agriculture & Conservation Services	9	97,586		97,58	6	_
Chesapeake Bay Initiatives	10,0	00,000		10,000,00	0	_
Indirect Costs	5,12	28,092		5,128,09	2	_
Department of Taxation	3,0	15,689		3,015,68	9	_
SUBTOTAL	18,6	29,621		18,629,62	1	_
Transfers to Other Agencies						
Department of Motor Vehicles (fuel tax						
evasion)		00,000		1,500,00		
SUBTOTAL	1,5	00,000		1,500,00	0	
TOTAL SUPPORT TO OTHER STATE AGENCIES	\$ 50,6	33,130	\$	60,633,13	0 9	\$ 10,000,000
HMOF	46,29	93,649		46,293,64	.9	_
CONSTRUCTION	2,8	74,094		2,874,09	4	—
TPOF	:	20,513		20,51	3	—
DMV		15,684		15,68	4	—
RAIL	1	76,369		176,36	9	_
PTF	40	06,190		406,19	0	_
PORTS	;	35,143		85,14	.3	_
AIRPORTS	4	47,372		47,37	2	_
DRPT		35,308		685,30		_
SPACE		28,808		28,80		_

Program	HMOF	Construction	Federal	Bonds	Other*	Total
Environmental Monitoring and Evaluation (514)	\$ —	\$ 43,957,252	\$ _ \$	6 —	\$ —	\$ 43,957,252
Ground Transportation Planning & Research (602)	16,990,331	53,832,904	24,795,413	_	_	95,618,648
Highway Construction Programs (603)	—	1,928,645,032	1,089,315,709	76,300,000	1,017,018,759	4,111,279,500
Highway System Maintenance (604)	1,394,259,930	—	362,381,968	_	_	1,756,641,898
Commonwealth Toll Facilities (606)	_	_	_	_	71,104,020	71,104,020
Financial Assistance to Localities (607)	477,891,373	8,047,611	9,428,495	_	834,435,532	1,329,803,011
Non-Toll Supported Transportation Debt Service (612)	_	_	129,951,050	_	252,926,796	382,877,846
Special Structures (614)	_	60,000,000	_	_	_	60,000,000
Administrative and Support Services (699)	301,673,386	_	_	_	1,034,395	302,707,781
VDOT Capital Outlay (998)	_	60,000,000	_	_	_	60,000,000
Support to Other State Agencies	46,293,649	2,874,094	_	_	11,465,387	60,633,130
Support to DRPT Programs	_	96,789,320	—	_	105,105,427	201,894,747
TOTAL	\$2,237,108,669	\$ 2,254,146,213	\$ 1,615,872,635	5 76,300,000	\$2,293,090,316	\$8,476,517,833

The following table summarizes VDOT's budget by major program and major fund.

* - Other includes I-81 Corridor Improvement Fund, Statewide Interstate Improvement Fund, Tolls, PTF, Route 58, Route 28, Oak Grove, TPOF, Concession Fund Interest and Regional Transportation Funds.

Revenues

Revenue provided by the General Fund of the Commonwealth	\$ 22,600,000
Taxes	969,300,000
Rights and privileges	20,546,755
Sale of property and commodities	
Interest, dividends, and rents	39,914,823
Fines, forfeitures, court fees	
Penalties and escheats	6,000,000
Receipts from localities and private sector	933,855,752
Federal grants and contracts	1,615,872,635
Toll revenues	64,354,020
Other	453,472,222
Total Revenues	4,125,916,207
Other Financing Sources	
Other financing sources	264,466,829
Bond proceeds	279,986,080
Note proceeds	
Transfers from other state agencies and General Fund	_
Transfers in	3,806,148,717
Total Other Financing Sources	4,350,601,626

Total Revenues and Other Sources <u>\$8,476,517,833</u>

Revenues

Administrative and support services	\$302,707,781
Ground transportation system planning and research	95,618,648
Highway system acquisition and construction	4,111,279,500
Highway system maintenance	1,756,641,898
Financial assistance to localities	1,329,803,011
Environmental monitoring and compliance	43,957,252
Toll facility operations and construction	71,104,020
Special Structures	60,000,000
Capital outlay	60,000,000
Debt Service	382,877,846
Total Expenditures	8,213,989,956
Other Financing Uses	
Other financing uses	—
Transfers to other state agencies and General Fund	262,527,877
Transfers out	
Total Other Financing Uses	262,527,877
Total Expenditures and Other Uses	<u>\$8,476,517,833</u>

Toll Revenues	\$ 11,000,000
TOTAL ESTIMATED REVENUES	\$ 11,000,000
Toll Facility Revolving Account Loan Repayment	 2,681,653
TOTAL ESTIMATED REVENUE AVAILABLE	\$ 8,318,347
FY 2022 EXPENDITURE BUDGET	
Revenue Fund	
Operations	5,716,267
Maintenance Replacement Fund	1,500,000
Estimated Interest Payment to Chesterfield County	 1,102,080
TOTAL ESTIMATED EXPENDITURES	\$ 8,318,347

Details of Operating Expenditures	 LOCATION FY 2022	RE	COMMENDED FY 2022	 NCREASE DECREASE)
Personal Services	\$ 1,512,075	\$	1,550,721	\$ 38,646
Contractual Services	1,389,655		1,374,600	(15,055)
Supplies and Materials	62,300		59,000	(3,300)
Transfer Payments	2,182,862		2,235,446	52,584
Continuous Charges	109,100		116,500	7,400
Property and Improvements			_	
Equipment	1,876,500		380,000	(1,496,500)
Obligations	 _		_	
TOTAL - Operating Expenditures	\$ 7,132,492	\$	5,716,267	\$ (1,416,225)

Toll Revenues	 6,000,000
TOTAL ESTIMATED REVENUE AVAILABLE	\$ 6,000,000
Toll Facility Revolving Account Loan Repayment	 2,774,828
TOTAL ESTIMATED REVENUE AVAILABLE	\$ 3,225,172
FY 2022 EXPENDITURE BUDGET	
Revenue Fund	
Operations	2,412,879
Maintenance Replacement Fund	 812,293
TOTAL ESTIMATED EXPENDITURES	\$ 3,225,172

Details of Operating Expenditures	AL	LOCATION FY 2022	RE	COMMENDED FY 2022	 CREASE CREASE)
Personal Services	\$	498,198	\$	522,269	\$ 24,071
Contractual Services		1,452,300		1,065,660	(386,640)
Supplies and Materials		83,550		76,750	(6,800)
Transfer Payments		375,000		400,000	25,000
Continuous Charges		81,000		48,700	(32,300)
Property and Improvements		—		—	—
Equipment		243,190		299,500	56,310
Obligations					
TOTAL - Operating Expenditures	\$	2,733,238	\$	2,412,879	\$ (320,359)

Toll Revenues	\$ 15,216,600
TOTAL ESTIMATED REVENUES	\$ 15,216,600
FY 2022 EXPENDITURE BUDGET	
Revenue Fund	
Operations	13,716,600
Maintenance Replacement Fund	1,500,000
Revenue Fund Operations	

TOTAL ESTIMATED EXPENDITURES

\$ 15,216,600

Details of Operating Expenditures	ALLOCATION FY 2022	RECOMMENDED FY 2022	INCREASE (DECREASE)
Personal Services	596,651	506,369	(90,282)
Contractual Services	8,272,545	7,560,531	(712,014)
Supplies and Materials	_	7,800	7,800
Transfer Payments	794,684	5,641,600	4,846,916
Continuous Charges	—	300	300
Property and Improvements	—	—	—
Equipment	—	—	—
Obligations			
TOTAL - Operating Expenditures	\$ 9,663,880	\$ 13,716,600	\$ 4,052,720

Toll Revenues	\$ 1,891,614
TOTAL ESTIMATED REVENUES	\$ 1,891,614
Cash Balance from Prior Year	245,806
TOTAL ESTIMATED REVENUE AVAILABLE	<u>\$2,137,420</u>

FY 2022 EXPENDITURE BUDGET

Revenue Fund	
Operations	 2,137,420
TOTAL ESTIMATED EXPENDITURES	\$ 2,137,420

Details of Operating Expenditures	ALLOCATION FY 2022	RECOMMENDED FY 2022	INCREASE (DECREASE)
Personal Services	\$250,000	255,870	\$5,870
Contractual Services	2,187,000	1,581,375	(605,625)
Supplies and Materials	5,000	175	(4,825)
Transfer Payments	642,000	300,000	(342,000)
Continuous Charges	_	—	_
Property and Improvements	—	—	—
Equipment	—	—	—
Obligations			
TOTAL - Operating Expenditures	\$3,084,000	\$2,137,420	(\$946,580)

Index: Acronyms and Terminology

Term	Description
BROS	Bridge Off-System
CMAQ	Congestion Mitigation and Air Quality
CPR	Capital Projects Revenue Bonds
CTF	Commonwealth Transportation Fund
DRPT	Department of Rail and Public Transportation
FHWA	Federal Highway Administration
GARVEE	Federal Grant Anticipation Revenue Bonds
HMOF	Highway Maintenance and Operating Fund
MWAA	Metropolitan Washington Airports Authority
NHPP	National Highway Performance Program
NVTD	Northern Virginia Transportation District
Oak Grove	City of Chesapeake Oak Grove Connector Project Bonds
PTF	Priority Transportation Fund
Soft Match	The budget contains a significant application of Toll Credits that are used as "soft match" to meet the non-federal share matching requirements. Section 120(j) of Title 23 permits states to substitute certain previous toll-financed investments for state matching funds on current Federal-aid projects. It permits the non-Federal share of a project's cost to be met through a "soft match" of toll credits. The federal share on most projects in the future can effectively be increased up to 100 percent. However, the use of soft match does not increase the federal funding available to Virginia.
STP	Surface Transportation Program
STP Regional	Federal allocation that is to be used in urbanized areas with population greater than 200,000 – This portion is to be divided among those areas based on their relative share of population
STP Statewide	Surface Transportation Program sub-allocation that may be used in any area of the State
STP Under 200,000	Federal allocation that is to be used in areas with population greater than 5,000 but no more than 200,000
STP Under 5,000	Federal allocation that is to be used in areas with population of 5,000 or less
TAP	Transportation Alternatives Program
Tele Fees	Allocation of revenue from Public Rights-of-Way Use Fee to a provider of telecommunications service
Toll Facilities Revolving	Toll Facilities Revolving Account
TPOF	Transportation Partnership Opportunity Fund
TTF	Transportation Trust Fund

Endnote Number	Description
1	Reflects allocation of funds to the Department of Wildlife Resources for efforts to address the loss of wildlife habitat impacted by transportation projects in Hampton Roads and increased federal funds from the Infrastructure Investment and Jobs Act (IIJA).
2	Reflects adjustment of previous dedication to Rail due to revenue conditions; the Rail component of the distribution rebounds in this revision to provide for pre-COVID expectations in FY 2022.
3	Reflects impacts of federal revenue increase resulting from Infrastructure Investment and Jobs Act (IIJA), state revenue estimate increases demonstrated in the December 2021 revenue estimate, and anticipated deposit of General Funds to CTF for transportation purposes.
4	Reflects Construction Program allocation of FY 2021 General Fund surplus committed to the CTF by the Code of Virginia contingent upon appropriation by the 2022 General Assembly and approval of the Governor.
5	Reflects allocation of FY 2021 GF Surplus contingent on General Assembly and Governor approvals.
6	Reflects FY 2021 General Fund surplus committed to the CTF by the Code of Virginia contingent upon appropriation by the 2022 General Assembly and approval of the Governor.
7	Reflects proposed advancement of Revenue Sharing allocations contingent upon approval of the 2022 General Assembly and Governor.
8	Reflects allocation of share of FY 2021 General Fund surplus contingent upon appropriation by the 2022 General Assembly and approval of the Governor.
9	Reflects allocation of funds to the Department of Wildlife Resources for efforts to address the loss of wildlife habitat impacted by transportation projects in Hampton Roads.