

SMART SCALE

Funding the Right Transportation Projects in Virginia

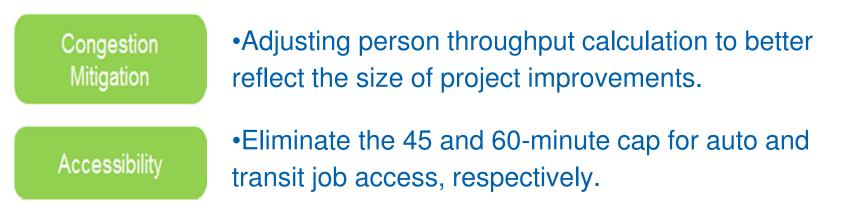
SMART SCALE Updates

Nick Donohue Deputy Secretary of Transportation October 23, 2017

Proposed Changes to Measures Update



• As a result of CTB meetings and feedback from applicants and the SMART SCALE team, the following changes will not be advanced:



• Final draft of SMART SCALE Technical Guide updated to reflect the final proposed changes.





- 9 Public Meetings
- 294 attendees
- 23 entities submitted comments through letters or the online portal
 - 11 local jurisdictions
 - 10 MPOs/PDCs
 - 2 stakeholder organization



Input Received - Process



Funding the Right Transportation Projects in Virginia

- 16 comments on application limits
 - Vast majority were opposed to changes
 - Modification to address potential issue related to projects located in towns unable to submit projects

• 20 comments on project readiness and eligibility

Concern over required documentation

8 comments on full funding policy

- Generally expressed support
- Several localities expressed concerns about proffers being included in this policy



Input Received - Measures



Funding the Right Transportation Projects in Virginia

23 comments on congestion

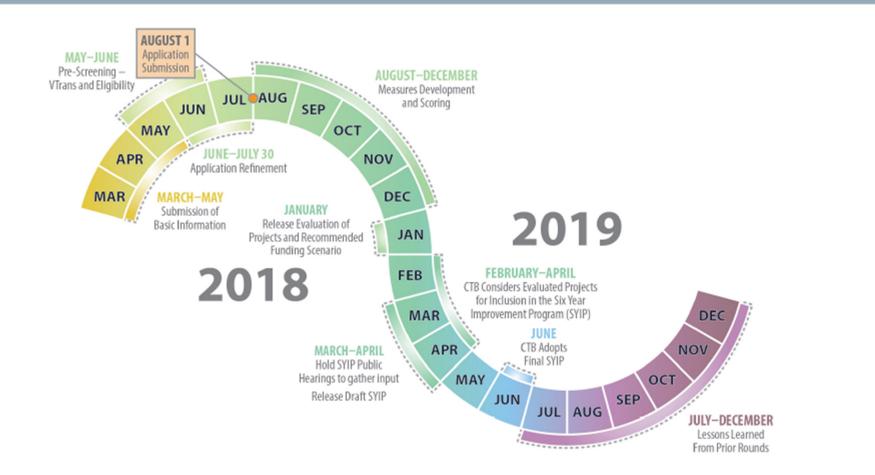
- Concern over proposal to scale person throughput by project length
- Support and opposition to using existing conditions
- 22 comments on economic development
- 14 comments on access to jobs measures
 - Support and opposition to retaining the 45- and 60minute caps for access to jobs



Round 3 - Final Recommended Changes Recap

Timeline





App Limits, Eligibility, and Readiness





Funding the Right Transportation Projects in Virginia

	Application Limits	Limit number of applications allowed per applicant. Use a two-tiered population-based approach to set application limits (4 for smaller applicants, 8 for larger applicants).
	Project Eligibility	Projects or project elements for repair or replacement of existing assets are not eligible for SMART SCALE funding.
	Full Funding Policy	 Benefits associated with fully funded or committed project element(s) excluded from consideration. Projects fully funded through a proffer or in a CIP, TIP, or SYIP are not eligible.
	Project Readiness	 New guidance on required level of planning and supporting documentation for major roadway projects. Applicants must coordinate with VDOT/DRPT to assess the level of environmental documentation required.
	Project Support	Applicants must provide a resolution of support from relevant governing/policy board.
	Relationship of Major Project Elements	Project elements must be associated (contiguous or same improvement type).
δ	Changes in Project Scope and Cost	New guidance on rescoring and applicants responsible for cost attributable to increase in scope regardless of budget.

Measures





Funding the Right Transportation Projects in Virginia

Safety	Remove DUI crashes and use blended rate for fatal and severe injury crashes.
Congestion Mitigation	Person throughput and delay analysis will now use existing year traffic volumes, not future year traffic volumes.
Economic Development	 Zoned properties must get primary access from project. Require any project with more than 10 million square footage to provide additional documentation. Project must be specifically referenced in local comprehensive plan or regional economic development strategy. Projects receive additional points based on the degree to which the area is rated as economically distressed. Site development buffer reduced to a maximum of 3 miles. Revise points related to readiness of development to focus on site plans with more points awarded for approved detailed site plans and less for pending and conceptual site plans. Freight tonnage-based measure for intermodal access scaled by the length of the improvement.
Land Use Coordination	Replaced subjective criteria related to the degree to which an area had transportation efficient development patterns with a non-work accessibility criteria.

'My Region isn't Getting its Fair Share'



- •"Something is clearly wrong with a process that directs less than 4 percent of its High Priority dollars to a corridor ... with the worst traffic congestion in the nation"
- •"he would like to see total amount of dollars being spent on I-81 vs. I-95, to see if the area is getting its 'fair share'"
- •"The Coalfields Expressway underfunded and overlooked by Administration"

Fair Share of Funding





Funding the Right Transportation Projects in Virginia

District	FY18-23 Under Old "40-30-30"	Actual FY18-23 Under SMART SCALE - SGR	
Bristol	126.8	211.8	
Culpeper	117.9	173.3	
Fredericksburg	130.4	385.5	
Hampton Roads	375.0	636.8	
Lynchburg	133.2	199.6	
NOVA	392.1	596.7	
Richmond	275.8	469.9	
Salem	179.3	295.1	
Staunton	146.8	227.5	

Figures in millions and 40-30-30 is an extrapolation of FY21 funding levels

Fewer Projects in SYIP, More Moving Forward



SYIP Update	Number of Projects Added	Projects Not Fully Funded		
FY12-17	1152	242		
FY14-19	1143	297		
FY18-23	692	62		

Includes all projects added over the course of the fiscal year

Major Interstate: SMART SCALE vs. Other Resources





Funding the Right Transportation Projects in Virginia

Interstate	SMART SCALE	Regional/Tolls/Other		
I-64	397	1,179		
I-66	0	2,680		
I-77	5	0		
I-81	168	0		
I-85	0	0		
I-95/I-395	220	940		
Figures in millions				

Safety Statistics



Interstate	Fatality Rate per 100M VMT	Injury Rate per 100M VMT	Total Fatalities and Serious Injuries
I-64	0.48	33.81	919
I-81	0.37	18.22	612
I-85	1.08	24.43	161
I-95	0.33	32.76	908
All Interstates	0.39	29.42	3,438

Office of the SECRETARY of TRANSPORTATION

1414

Safety Statistics



Interstate	Fatality Rate per 100M VMT	Injury Rate per 100M VMT	Total Fatalities and Serious Injuries
I-64	0.48	33.81	919
I-81	0.37	18.22	612
I-85	1.08	24.43	161
I-95	0.33	32.76	908
All Interstates	0.39	29.42	3,438

Coalfields Expressway/Corridor Q



•\$460M+ programmed to improvements -\$140M expended

•\$100M 460 Connector completed 2015

-Not open to traffic until connecting roads are constructed







•Currently \$800M to \$1B available every two years for SMART SCALE

•Viability of gas tax mid- to long-term is questionable –Volvo – all hybrid or battery power by 2019 –GM – at least 20 all electric vehicles by 2023

Transit fiscal cliff due to expiration of CPR bonds

-CTB will need to consider options including use of SMART SCALE dollars if legislative solution is not identified

HB2313 Revenues for Construction



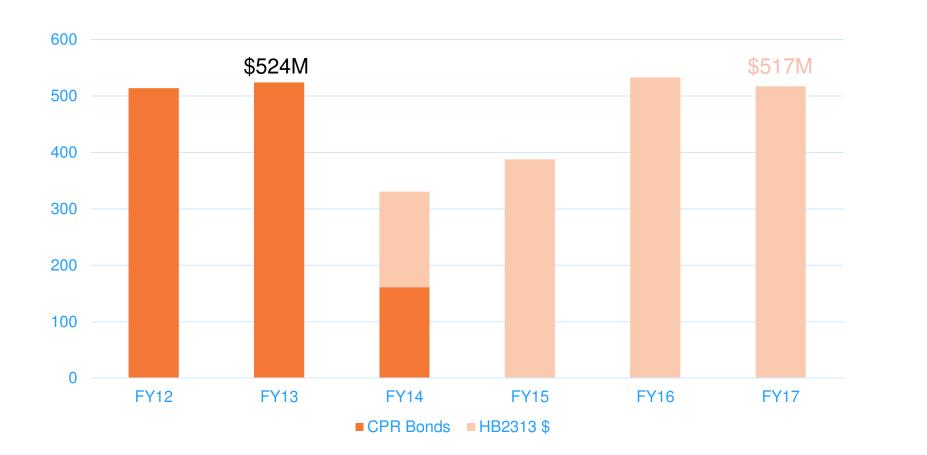
	2014	2015	2016	2017	2018	5-Year
2013 Projections	182.4	440.5	592.3	638.8	661.9	2,515.9
Actual/ Forecast as of 2017	169.3	387.9	532.9	517.4	517.1	2,124.5
Delta	(13.1)	(52.6)	(59.5)	(121.4)	(144.8)	(391.4)

CPR Bonds versus New Revenues for Construction





Funding the Right Transportation Projects in Virginia



Office of the SECRETARY of TRANSPORTATION

1919

SMART SCALE Requests

SMART SCALE *Funding the Right Transportation Projects in Virginia*

