


Driving Transportation Solutions through Technology

January 19, 2016



The power of technology









Transportation Technology Plan

The plan drives programs and investments by:

- 1. Focusing on Corridors of Statewide Significance
- 2. Supporting mode switch and multi-modal travel
- 3. Improving efficiency and reliability
- 4. Reducing incident duration
- 5. Optimizing system throughput
- 6. Using a quantitative, data-driven project selection process

New statewide technology pilot programs

• 11 Programs

DOT

• 5-year cost: \$31,501,000

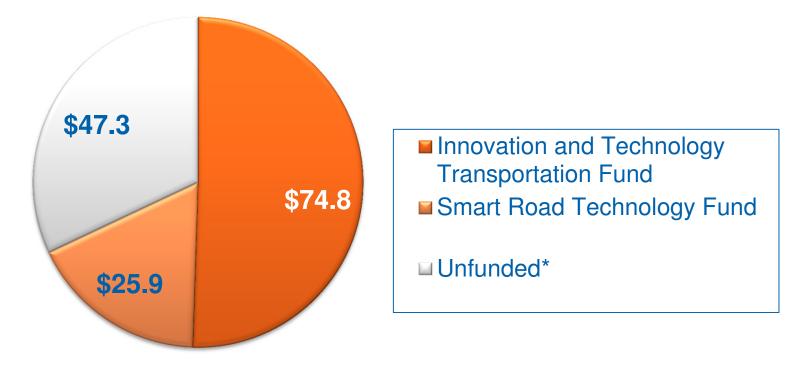
New corridor-specific projects

- 55 projects
- 5-year cost: \$116,630,212

Transportation Technology Plan guides \$148.1 Million of Investments

VDOT

Funding Sources (in \$M)



*Candidate transportation projects selected as funding becomes available.

Continued *innovative technology* will provide a positive return on investment.

- In 2014, there were **15.7 million vehicle hours of delay** on our interstate system (64, 66, 77, 81 and 95).
- These delays cost the commonwealth \$376 million in lost economic productivity.

דםכ

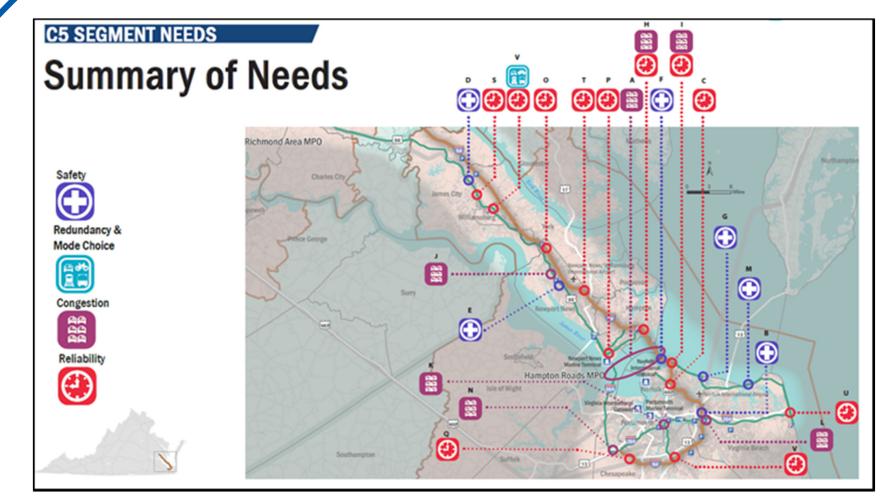
Reduction in Delay	Reduced Hours	Savings	Five-Year Return on Investment	
5%	0.78M	\$18.8M	1.26	
10%	1.57M	\$37.6M	2.51	

Solutions Example: Active Traffic Management



TTP Project Development *Corridor Example: I-64 (Segment C5)*

VDOT



Source: VTrans2040 Multimodal Transportation Plan Corridors of Statewide Significance Needs Assessment – East-West Corridor

TTP Project Development *Corridor Example: I-64 (Segment C5)*

Needs Assessment Report

Technology Solutions

Item	Need	Project	Addressed Need
A aa aa aa	Congestion between I-64 Hampton & Norfolk	I-64 Active Traffic Management	Α, Ι
D	US60 between Lightfoot Road & Rt 612 - Crashes	US60 Arterial Operations	A, D
F 🜔	Severe crashes – South end of HRBT	HRBT Tunnel Traffic & Safety System	F
	I-64 HRBT to I-564 – Significant delay	I-64 HRBT Overheight Detectors	I
P 🕘	Delay near I-64 MMMBT	MMMBT Tunnel Traffic & Safety System	Р

Pilot Programs

Technology Project	Addressed Need
511 Enhancements	A, I, P

VDDT TTP Project Scoring					
TTP Plan Objectives	Ranking Criteria	Criteria Scoring			
Increase mobility by improving access to multimodal options	Supports multimodal travel	No = 0 Yes – one mode = 1 Yes – two or more modes = 2			
Improve transportation system efficiency by mitigating recurring and non-recurring sources of	Reduce the number of vehicle hours of delay per year	No impact to VHD = 0 VHD < 600,000 hours/year = 1 VHD \ge 600,000 hours/year = 2			
congestion	Reduce the buffer time index	No impact to Buffer Time Index = 0 Buffer Time Index < $0.2 = 1$ Buffer Time Index $\ge 0.2 = 2$			
Reduce median duration of incidents	Supports improved incident management	None = 0 Limited = 1 Substantial = 2			
Optimize system throughput by improving freeway, arterial and transit operations, encouraging route and mode switch.	Optimize system throughput	No = 0 Limited = 1 Substantial = 2			
Accelerate deployment of projects with near-term benefits	Project Readiness	3+ years to deployment = 0 1-3 years to deployment = 1 Immediate deployment = 2			

Top 3 Projects (ranked)

Project	Location	Cost
I-64 HRBT Overheight Detection	Hampton Roads (I-64 corridor)	\$0.9M
I-95 / I-395 ICM: Multimodal Traveler Info	Washington to NC (I-95 corridor)	\$5.7M
US60/US17/VA143 & 199 Arterial Improvements	East-West (I-64); Coastal (US17)	\$1.6M

See attachment for project details.

VDOT

Other Notable Projects

Project	Location	Cost
I-95 Richmond Active Traffic Management	Richmond (I-95 corridor)	\$6.0M
US11 Arterial Operations	Crescent (I-81 corridor)	\$4.8M
Real-Time Parking at WMATA Stations	Northern Virginia (I-66 corridor)	\$1.0M
Advanced Towing & Recovery Program	Statewide	\$4.0M
Transit Efficiency Projects	Statewide	\$2.5M

See attachment for project details.

VDOT

ITTF Funding Request

	FY17	FY18	FY19	FY20	FY21	5 YR Total
Proposed ITTF allocation	\$8.1	\$8.9	\$7.9	\$25	\$25	\$74.9

- 20 projects are recommended to advance using ITTF
- These represent the highest ranking projects from the plan and include key statewide initiatives

The funding request seeks:

DOT

- The **return of \$24,900,000 in funds** previously allocated to ITS projects in FY17-FY19 and reassigned to support HB2, and;
- Full funding of the program at \$25,000,000/year in FY20 and FY21 per *COV* § 33.2-370.

