Rail Enhancement Fund Review: Performance Reporting

January 19, 2016
Commonwealth Transportation
Board



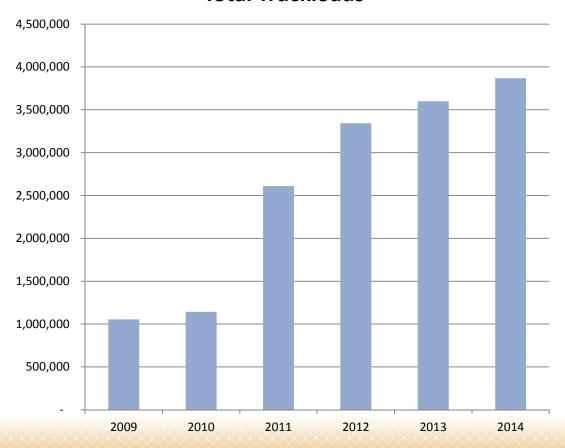
REF Projects in Performance

Project	Reporting Period	Total Project Budget	REF Allocation
Heartland Corridor Improvements	2011-2025	\$ 38,386,673	\$ 31,936,673
Commonwealth Railway Line Purchase	2009-2023	\$ 3,750,000	\$ 2,205,000
APM Terminals On-Dock Rail	2009-2023	\$ 18,600,000	\$ 9,300,000
Suffolk Connection From CSX to CWRY	2011-2025	\$ 5,135,875	\$ 3,595,113
North Acca Switches	2007-2021	\$ 3,993,000	\$ 2,795,100
Crewe to Suffolk Connection NS to CWRY	2009-2023	\$ 7,470,000	\$ 4,229,000
Crescent Corridor (Phase I)	2015-2029	\$ 57,142,857	\$ 40,000,000
VRE Automatic Train Control System	2011-2025	\$ 1,260,000	\$ 882,000
Kilby Yard Sidings, Crossovers and Signals	2015-2029	\$ 15,523,400	\$ 10,866,380
TOTAL		\$ 151,261,805	\$ 105,809,266

Freight Performance

(Aggregate of Projects)

Total Truckloads

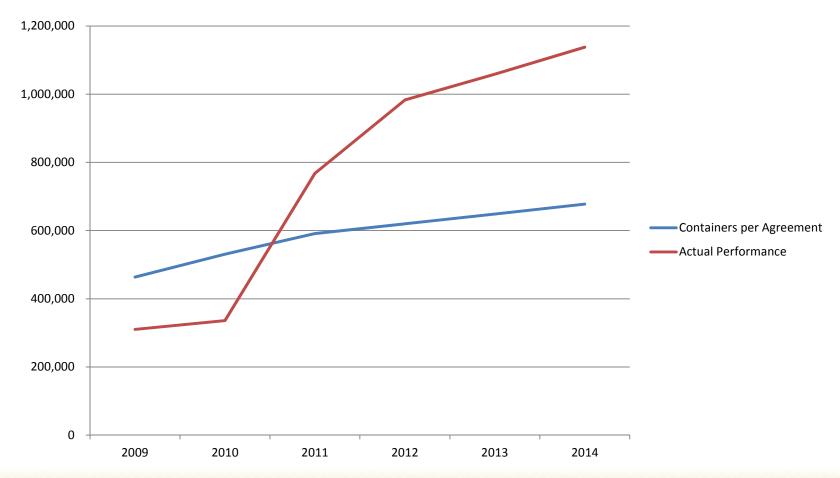


- Approx. <u>15.6M</u>
 Total Truckloads
 Diverted
- 6 year reporting period

**Used 3.4 trucks per railcar as calculated by the updated BCA model

Freight Performance

(Aggregate of Projects)

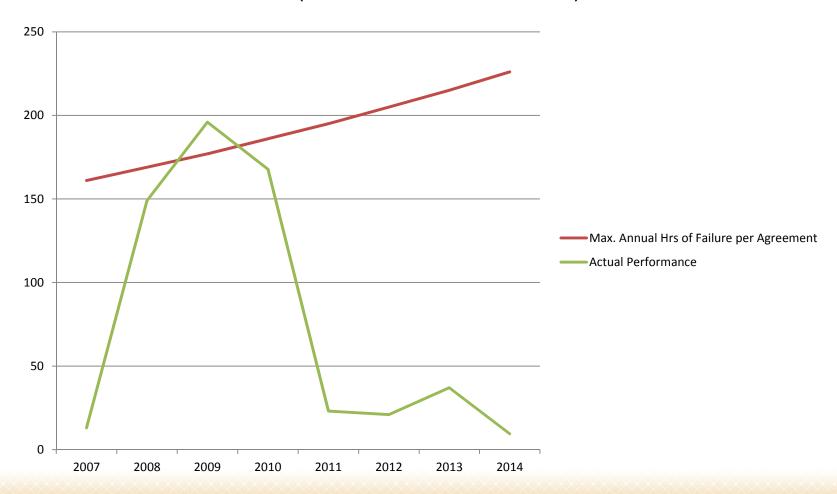


**In aggregate, projects outperforming commitment per grant agreement



Freight Reliability

(North Acca Switches)

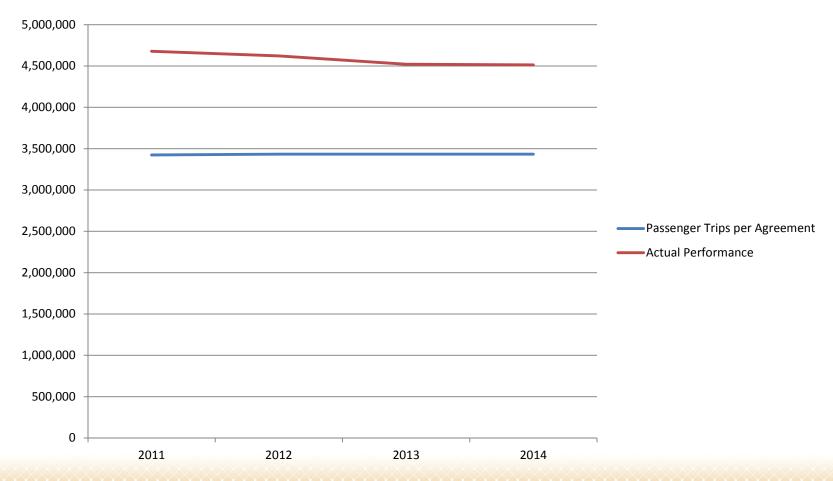


**Reliability outperforming commitment per maximum authorized by grant agreement



Passenger Performance

(VRE ATC)



**Project outperforming commitment per grant agreement



Future REF Performance

